

# COUNSELLING SCORECARD 2023



# **Our University Admits**

















































Imperial College London

































































# Dear Student,

We are proud to present the 'Collegepond Scorecard,' which catalogs our extraordinary milestones and accomplishments in 2023. With our students achieving coveted admissions from leading global universities, we have reached new heights of success, once again raising our bar of excellence.

The Collegepond Team has provided aspiring international students with a promising 'bridge to the future' through the latest technology, innovative strategies, targeted coaching, and personalized counseling which has fueled our spectacular success, driving us to continue delivering exceptional service and empowering students to achieve their dreams on a global stage. Our outstanding results reflect the caliber and capabilities of our dedicated team, who wholeheartedly understand and fulfill our students' global collegiate and career ambitions.

We are pleased to share with you some of significant milestones we have achieved this year:

- 14% of our students made it to the top 10 universities across the globe
- 8% of our USA students secured admission to the prestigious Ivy League universities
- 27% of our students received scholarships, many to the tune of 100%
- 4 students secured acceptance to the coveted Stanford University
- 8 students secured admission to University of California, Berkeley
- 22 students gained a place into the prestigious Columbia University
- 45 students broke the Carnegie Mellon University acceptance barrier
- 8 students made it to ETH Zürich
- 9 students secured admit to Delft University of Technology
- 3 students claimed a spot at the University of Toronto
- · 5 students secured admission to either London School of Economics & London School of Business
- 99% VISA acceptance rate

Our time-tested guidance and counseling have enabled our students to get into top-tier universities in more than 17 countries across the globe, including the USA, Canada, Ireland, the UK, Sweden, Netherlands, Germany, Australia, and more. These achievements endorse our enduring commitment to ensure that each student submits the most impressive application possible to gain the coveted acceptance letter.

However, our ultimate goal is to secure the future of our students by engaging with them beyond the realm of admission. Our proven mentoring, combined with our esteemed network of distinguished alumni and professional achievers, ensures that our students not only gain admission to top programs across the globe but also subsequently acquire full-time positions with leading multinationals

Google

Microsoft

• J.P. Morgan

Intel

Apple

Abott

Salesforce

Deloitte

Oracle

Amazon

Meta

Samsung

Morgan Stanley

Tesla Motors

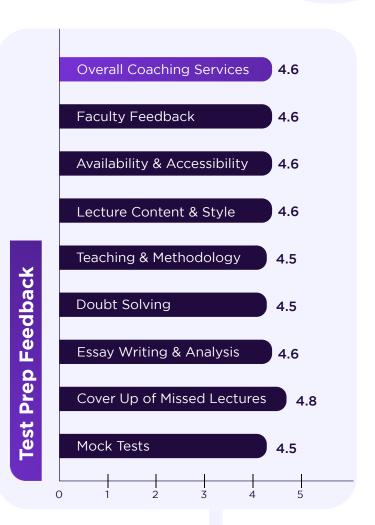
Adobe

If your long-standing dream is to secure a coveted spot in a prestigious overseas institution, gaining that extra edge to surpass fierce competition, then your search ends here. We are your trusted confidants, ready to guide you every step of the way, turning your academic and professional aspirations into reality. Feel free to connect with Collegepond and find out how we can be your dependable advisor for your overseas education journey and helping you make informed decisions. Dive into more details about us at www.collegepond.com

# **OUR STUDENT**

# **FEEDBACK**





The feedback is evaluated using a 5-point rating scale across all parameters.

# **OUR**

# **REVIEWS**



# SHAUL OF TABLE OF

Services We Offer	01
Top School Admits	03
Scholarships	05
Masters Admits	07
Other Admits	23
Our Advantage	25



# **Services We Offer**

Our Counselling Services are focused on helping students develop the ideal platform to embark upon a successful career.

# 360° Career Counselling

At Collegepond, we provide holistic guidance to students to enable them to identify their professional inclinations and ascertain the skills they require to transform their career dreams into reality. Packing together a rich wealth of experience, we help students identify their strengths and weaknesses, acquaint them with various suitable career options, and help them identify globally reputed academic programs that best suit their profile and aspirations.



# **Profile Building**



Not every student is an early bloomer, but at Collegepond, we believe that no matter what the past, every student has a great future. To that end, we not only encourage every student to build on their existing profile and strengthen their candidature but also actively guide them in this journey.

# Collegepond App



The Collegepond app is our proprietary work flow management system which helps you navigate through each aspect of the application process i.e. SOP, LOR, resume, additional essays, career and university selections with ease and confidence. Our high-end technology platform also doubles up as a huge central repository for sample essays, videos, student experiences and other relevant resources.

# **Application Assistance**



Identifying the right academic programs and universities, and filling out the applications can be an unnerving process for many students. At Collegepond, we have a dedicated team that provides personalized assistance in submitting university applications by helping students in keeping track of various application deadlines and university-specific requirements.

# **Interview Preparation**



Apart from application essays, many universities also conduct personal interviews as a crucial criterion for confirmation of a student's merit. At Collegepond, we train students to put their best foot forward by helping them confidently face some of the most grueling university interviews.

# **Financial Planning**



Higher education abroad is a huge investment for the future. At Collegepond, we strive to enable every student to fulfill their academic dreams by working closely with the students and their parents to plan out their financial strategy. Also, through our tie-ups with various financial institutions, we help students avail of best-in-class products for education loans, travel and health insurance, and forex.



# **Schools & Program Selection**



The problem of too many choices is totally real! With umpteen outstanding institutes around the world offering a plethora of programs, it is natural for students to feel confused. At Collegepond, we help students in making the optimum choice of programs and universities based on crucial factors that capture the student's long-term career aspirations.

# SOP, LOR & Resume Guidance



Application Essays are crucial deciding factors influencing a student's admission prospects. Collegepond helps students make a strong case for their candidature by helping them frame their SOPs, Resumes, LORs, and other University and program-specific essays in the best possible manner. Our content team comprises of professionals with a diverse range of industry experience, and each essay is reviewed and assessed on multiple parameters by different team members before it is finalized, thus ensuring a high strike rate.

# **Scholarship Application**



As the value of quality education continues to rise, several Indian and international institutions lookout for deserving students to help them fulfill their higher education dreams. At Collegepond, we help students with information on such merit-based scholarship opportunities and also help them to apply for scholarships with zero-interest loans.

# **VISA Counselling**



At Collegepond, we guide students with the VISA process by assisting them in the VISA application, aiding them in showcasing their financial capabilities, and conducting multiple mock rounds. We follow a detailed and structured VISA counselling process, which has helped us maintain an outstanding track record of 99% success rate.

# **Pre-Departure Orientation**



Studying abroad places students in a highly unfamiliar territory - a different country, a rigorous academic setting and a new lifestyle, while compelling them to perform academically. Our pre-departure orientation program helps students make a smooth transition into the new environment by briefing them about various options for forex, ticketing, accommodation, and various country-specific dos and don'ts to enable them to have an enjoyable study experience abroad.

# **Post Landing Services**



Every student enrolled at Collegepond becomes part of our ever-growing community as we continue to extend our services even after our students commence with their education abroad. Our post-landing services include visitor VISA counselling for parents, resume drafting services for internships, assistance with essays for Research Assistantship, and help in networking with Collegepond alumni.

### Top School Admits (USA)

UNIVERSITY NAME	COUNTRY	ADMITS
Massachusetts Institute of Technology		1
Stanford University		4
University of California, Berkeley		8
Columbia University		22
University of California, Los Angeles		8
Cornell University		19
University of Pennsylvania		5
University of Washington		18
University of Chicago		17
University of Michigan, Ann Arbor		18
Carnegie Mellon University		45
Georgia Institute of Technology		18
Texas A&M University		22
University of California, Irvine		14
Northwestern University		8
University of Texas Austin		12
University of Illinois Urbana-Champaign		42
Stony Brook University		15
Purdue University		24
University of California, San Diego		18
Johns Hopkins University		19
University of Rochester		8
University of Southern California		40
New York University		31
North Carolina State University		14
University of Colorado Boulder		18
Northeastern University		102
University of Michigan-Dearborn		5
University of Maryland, College Park		23
University of Minnesota, Twin Cities		4
University of Wisconsin-Madison		11
Virginia Polytechnic Institute and State University		35
University of Massachusetts Amherst		16
Pratt Institute		8
Indiana University Bloomington		18
Arizona State University		122
University of Texas at Dallas		24
University of Pittsurgh		10
Worcester Polytechnic Institute		16
Illinois Institute of Technology		110
Rutgers University		8
State University of New York at Buffalo		5
University of San Francisco		14
University of Illinois Chicago		8 28
Syracuse University		20





Collegepond's invaluable guidance and support made my application process seamless. Their personalized counselling services helped me navigate the complexities and identify universities aligned with my interests and career aspirations. The attentive and responsive counsellors addressed my questions and concerns promptly. I highly recommend Collegepond to all aspiring graduate program applicants.

# DID YOU KNOW? IMPORTANT FACTS ABOUT USA



- The USA has the maximum number of tech start-ups and entrepreneurs in the world.
- The country assures academic flexibility allowing students to combine various minors or majors and graduate with a double major.
- The course programs are developed to train students to acquire skill sets needed to excel and thrive in the competitive environment.
- Every year, the country welcomes more than a million international students.
- The first established university in the USA was Harvard University (1636).

# Siddhant Banyal ADARTMOUTH



Masters in Engineering Management

Recommended by a former student studying at Columbia, I sought Collegepond's assistance for my grad school applications. Their guidance and support proved invaluable as the counsellors were cooperative and provided helpful advice in crafting impactful SOPs and supplementary essays. The Converge app was a valuable resource for clearing doubts, leading to admits from multiple prestigious universities, including lvy League schools. Special thanks to Shamika ma'am, for her exceptional guidance and encouragement. I highly recommend Collegepond to any student seeking assistance with their college application process.

### **Top School Admits**

UNIVERSITY NAME	COUNTRY	ADMITS
University of Waterloo	[#]	3
University of Toronto	[#]	3
University of British Columbia	191	4
McGill University	[#]	4
University of Ottawa	[#I	2
Western University	[#]	2
Ryerson University (TMU)	[#I	1
London School of Economics and Political Science	N N N N N N N N N N N N N N N N N N N	3
London Business School	N/Z	2
Cambridge University	NA N	1
Imperial College London	NA NA	6
University College London	NZ NZ	5
City University London	NA NA	5
King's College London	N. N	11
University of Edinburgh		7
University of Warwick		9
Durham University		4
University of Bath		3
Queen Mary University of London		11
University of Nottingham	N. N	6
University of Birmingham		4
Royal Holloway University of London		2
Lancaster University		2
Manchester Metropolitan University		1
Architectural Association School of Architecture		1
University of Sheffield		5
University of Sydney	***	6
University of Melbourne	<b>H</b>	7
Australian National University	***	3
Monash University		4
Deakin University		3
RMIT University	***	2
EDHEC Business School		1
ESCP Business School		2
Grenoble Ecole de Management		1
Rennes School of Business	- 1	2
SKEMA Business School		2
KEDGE Business School		3
Trinity College Dublin		9
University College Dublin	-	12
University of Galway	- 1	10
University College Cork  Dublin Business School	- 1	8
University of Twente	<b>=</b>	11 2
Eindhoven University of Technology	<b>1</b>	2
Delft University of Technology	<b>1</b> 11	9
National University of Singapore		3
Nanyang Technological University		2
ETH Zürich		8
Culinary Arts Academy Swiss		1
RWTH Aachen University		5
KTH Royal Institute of Technology	15	4
Chalmers University of Technology	#	2
Linköping University	#	1





My experience was great and I never got any problem. Every process was smoothly executed. I am very happy with the Student Coordinator who provided immediate responses which cleared my doubts and quickened the process. My applications to the universities were sent by the tie-up department on time without any difficulty. I had also taken Collegepond IELTS coaching and the faculty that I got was excellent and I achieved the required score that my university needed. So far, I had an incredible experience with Collegepond and it has made the whole process of getting admits a stress-free one.

# DID YOU KNOW? IMPORTANT FACTS ABOUT UK



- The UK hosts some world-renowned universities and colleges, including Cambridge and Oxford.
- UK has impressive 90 universities that feature in the QS University Rankings 2022.
- London hosts 18 universities and is ranked first in the QS Best Student Cities 2023.
- The students studying in the UK for more than six months can take advantage of the National Health Service.
- The British education system is recognised to train international students in a creative and practical learning academic environment.





Overall, Collegepond has been a wonderful experience. They provide a one stop solution for all your needs when it comes to pursuing your education abroad. I really like the fact that they have an easy to use application and user friendly interface. The counsellors were always helpful and friendly. I would highly recommend Collegepond to anyone looking for college counselling, they just make everything easier!

# Scholarships

COURSE NAME	UNIVERSITY NAME	SCHOLARSHIP AMOUNT
MS in Architecture	Pratt Institute	\$30,000
MS in Architecture	Pratt Institute	\$8,000 per semester
MS in Business Analytics	University of Michigan Ann Arbor	\$10,000
MS in Business Analytics	University of California, San Diego	\$15,000
MS in Business Analytics	Purdue University	\$7,500
MS in Business Analytics	University of Wisconsin-Madison	\$1,000
MS in Business Analytics	University of Cincinnati	\$2,500
MS in Business Analytics	University of Minnesota, Twin Cities	\$8,000 per annum
MS in Business Analytics	University of Texas at Dallas	\$22,000
MS in Business Analytics	Fordham University	50% scholarship
MS in Business Analytics	George Washington University	40% scholarship
MS in Business Analytics	University of California, Irvine	\$10,000
MS in Business Analytics	University of California, San Diego	\$15,000
MS in Business Analytics	Arizona State University	\$3,000
MS in Business Analytics	University of California, Irvine	\$13,000
MS in Business Analytics	Northeastern University	\$10,000
MS in Business Analytics	University of California, Irvine	\$12,000
MS in Computer Science	University of Wisconsin-Madison	100% scholorship for tuition fees
MS in Computer Science	Stony Brook University	\$9,000
MS in Computer Science	Pennsylvania State University	\$10,000 per annum
MS in Computer Science	Arizona State University	\$10,000 per annum
MS in Computer Science	University of California, Santa Cruz	\$5,000 per annum
MS in Computer Science	Arizona State University	\$3,000 per annum
MS in Computer Science	Illinois Institute of Technology	\$10,000
MS in Computer Science	University of Alberta	\$50,000 for 2 Years
MS in Computer Science	Rochester Institute of Technology	30% scholarship
MS in Computer Science	University of Texas at Austin	\$1,400/Quarter
MS in Construction Management	New York University	\$9,000
MS in Construction Management	Stevens Institute of Technology	\$13,000
MS in Construction Management	New York University	\$9,000 per annum
MS in Data Science	George Washington University	\$8,000 per annum
MS in Data Science	Stevens Institute of Technology	\$3,000
MS in Data Science	University of Michigan-Dearborn	\$9,000
MS in Data Science	Stevens Institute of Technology	\$8,000
MS in Data Science	Johns Hopkins University	\$15,000
MS in Electrical and Computer Engineering	Arizona State University	\$10,000 for 2 Years
MS in Electrical and Computer Engineering	Virginia Polytechnic Institute and State University	100% scholarship
MS in Electrical and Computer Engineering	Texas Tech University	\$6,000 per annum
MS in Electrical and Information Technology	University of Alberta	\$17,000
MS in Electrical and Information Technology	University College Dublin	€8,000
MS in Management of Technology	New York University	\$6,000 per annum
MS in Management of Technology	New York University	\$5,000 per annum
MS in Engineering Management	George Washington University	25% of the tuition fees



# Scholarships

NS in Engineering Management MS in Commerting Management MS in Commerting Management MS in Commerting Management MS in Mariane Computer Interaction Indiana University Purtuits University Indianapolis MS in Human Computer Interaction University Michael University Indianapolis MS in Human Computer Interaction University Michael University Indianapolis MS in Human Computer Interaction Indiana University-Purduit University Indianapolis MS in Human Computer Interaction Indiana University-Purduit University Indianapolis MS in Human Computer Interaction Indiana University-Purduit University Indianapolis MS in Human Computer Interaction Indiana University-Purduit University Indianapolis MS in Human Computer Interaction Indiana University-Purduit University Indianapolis MS in Human Computer Interaction Indiana University-Purduit University Indianapolis MS in Human Computer Interaction Indiana University MS in Human Computer Interaction University of Tractal Austria MS in Human Computer Interaction University of Tractal Austria MS in Information Systems University of Tractal Austria MS in Information Systems University MS in Information Systems University MS in Information Systems University MS in Management Information Systems University MS in Management Information Systems MS in Management Inf	COURSE NAME	UNIVERSITY NAME	SCHOLARSHIP AMOUNT
MS in Human Computer Interaction         Indiana University Purdue University Indianapolile         \$3,000           MS in Human Computer Interaction         Inclined University of Michigen, Ann Arbar         \$4,000           MS in Human Computer Interaction         University of Michigen, Ann Arbar         \$4,000           MS in Human Computer Interaction         Indiana University-Purdue University Indianapolite         \$20,000           MS in Human Computer Interaction         Hochester Institute of Technology         20% scholarship on fution fees           MS in Human Computer Interaction         Rochester Institute of Technology         20% scholarship on tutton fees           MS in Human Computer Interaction         Rochester Institute of Technology         20% scholarship on tutton fees           MS in Information Systems         University of Teosa at Austin         \$5,000           MS in Information Systems         University of Hocyana College Park         \$10,000           MS in Information Systems         Systemate University         \$5,000 per year           MS in Information Systems         Auternation Business School         \$20,000           MS in Management Information Systems         Teosa AMM University         \$10,000 for 1 year           MS in Management Information Systems         Steward Municipal College Park         \$10,000 for 1 year           MS in Management Information Systems         Stew	MS in Engineering Management	North Carolina State University	\$3,500 per semester
MS in Human Computer Interaction         Indiana University-Purdua University Indianapoils         \$2,000           MS in Human Computer Interaction         University of Michigan, Ann actors         \$4,000           MS in Human Computer Interaction         Indiana University Purdua University Indianapoils         \$20,000           MS in Human Computer Interaction         Hochester Institute of Technology         20% scholarship on tution fees           MS in Human Computer Interaction         Rochester Institute of Technology         30% scholarship on tution fees           MS in Information Systems         University of Mondend, College Park         \$1,000           MS in Information Systems         Teces ABM University         \$1,000           MS in Information Systems         Teces ABM University         \$1,000           MS in Information Systems         Paces ABM University         \$1,000           MS in Information Systems         Paces ABM University         \$1,000           MS in Management         Audence Business School         \$2,000           MS in Management Information Systems         New York University         \$1,000           MS in Management Information Systems         Stevers Institute of Technology         \$1,000           MS in Management Information Systems         University of Cincinnati         \$2,000           MS in Management Information Systems	MS in Engineering Management	Pennsylvania State University	\$10,000 per annum
MS in Human Computer Interaction Indiana University of Michigan, Ann Arbor S20,000 (1998)  MS in Human Computer Interaction Indiana University-Purtual University Internaption (1900)  MS in Human Computer Interaction Indiana University Purtual University Internaption (1900)  MS in Human Computer Interaction Rochester Institute of Technology 20% Scholarships on tutton fees (1900)  MS in Information Systems University of Iteras at Austin S2,000  MS in Information Systems University of Iteras at Austin S2,000  MS in Information Systems University S2,000  MS in Information Systems S2,000 (1900)  MS in Management Information Systems S2,000  MS in Management Information Systems S2,000 (1900)  MS in Management Information Systems Institute of Technology S2,000 (1900)  MS in Management Information Systems Institute of Technology S2,000 (1900)  MS in Management Information Systems University S2,000 (1900)  MS in Management Information Systems S2,000 (1900)  MS in Management	MS in Human Computer Interaction	Indiana University-Purdue University Indianapolis	\$9,000
MS in Human Computer Interaction         Indiana University-Purdue University Indianapoils         \$20,0000           MS in Human Computer Interaction         Indiana University Purdue University Indianapoils         \$10,0000 RA / \$8,800+ TA           MS in Human Computer Interaction         Rochester Institute of Technology         20% scholarship on Little of Exchanges           MS in Information Systems         University of Manyland, College Park         \$10,000           MS in Information Systems         Texas ABM University         \$10,000 per annum           MS in Information Systems         Syracuse University         \$50,000 per annum           MS in Information Systems         Syracuse University         \$50,000 per annum           MS in Management Information Systems         Audencia Business School         6000           MS in Management Information Systems         New York University         \$10,000 for 1 year           MS in Management Information Systems         Seewas Institute of Technology         \$10,000           MS in Management Information Systems         University of Circinnati         \$2,000           MS in Management Information Systems         Anixon State University         \$50,000 per annum           MS in Marketing         Procham University         \$50,000 per annum           MS in Marketing         Procham University         \$50,000 per annum	MS in Human Computer Interaction	Indiana University-Purdue University Indianapolis	\$2,250 /per semester and RA/TA
MS in Human Computer Interaction         Indiana University Purdue University Indianapolis         \$10,000+ RA / \$8,800+ TA           MS in Human Computer Interaction         Rochester Institute of Technology         20% scholarship on tuition fees           MS in Human Computer Interaction         Rochester Institute of Technology         50% scholarship           MS in Information Systems         University of Maryland, College Park         \$10,000 per annum           MS in Information Systems         Leasa AAM University         \$10,000 per year           MS in Information Systems         Jeasa AAM University         \$5,000 per year           MS in Management         Audencie Business School         49,000           MS in Management Information Systems         Ieasa AAM University         \$10,000 for 1 year           MS in Management Information Systems         Stevens Institute of fechnology         \$12,000           MS in Management Information Systems         University of Cincinnati         \$20,000           MS in Management Information Systems         University of Cincinnati         \$20,000           MS in Management Information Systems         University of Cincinnati         \$20,000           MS in Management Information Systems         Anzona State University         \$50,000 per annum           MS in Marketing         Pice University         \$51,000 per annum           MS	MS in Human Computer Interaction	University of Michigan, Ann Arbor	\$40,000
MS in Human Computer Interaction MS in Human Computer Interaction RS in Information Systems University of Toxos at Austin SS 10000 RS in Information Systems RS in Information Systems RS in Information Systems RS in Information Systems RS in Management RS in Management Information Systems R	MS in Human Computer Interaction	Indiana University-Purdue University Indianapolis	\$20,000
MS in Human Computer Interaction MS in Information Systems University of Teuas at Austin MS in Information Systems University of Maryland, College Park MS in Information Systems Texas A&M University MS in Information Systems Texas A&M University MS in Information Systems MS in Information Systems MS in Information Systems MS in Management MS in Management MS in Management Information Systems MS in Management Information MS informa	MS in Human Computer Interaction	Indiana University-Purdue University Indianapolis	\$10,000+ RA / \$8,800+ TA
MS in Information Systems  Linversity of Texas at Austin  MS in Information Systems  Lexas AAM University  S10,500 per annum  MS in Information Systems  Lexas AAM University  S10,500 per year  MS in Mornation Systems  Syracuse University  S5,000 per year  MS in Management Information Systems  Lexas AAM University  MS in Management Information Systems  New York University  MS in Management Information Systems  New York University  MS in Management Information Systems  Stevens Institute of Technology  MS in Management Information Systems  New York University  MS in Management Information Systems  University of Cincinnati  S2,000  MS in Management Information Systems  University of Cincinnati  S2,000 per annum  MS in Management Information Systems  University S5,000 per annum  MS in Management Information Systems  MS in Management Information Systems  Arrona State University  S5,000 per annum  MS in Management Information Systems  Arrona State University  S5,000 per annum  MS in Management Information System  Arrona State University  S5,000 per annum  MS in Management Information System  MS in Management Information Systems  Arrona State University  S5,000 per annum  MS in Management Information Systems  Information Systems  MS in Management Information Systems  Information Syste	MS in Human Computer Interaction	Rochester Institute of Technology	20% scholarship on tuition fees
MS in Information Systems Texas A&M University of Maryland, College Park Sin Information Systems Texas A&M University Syacuse Syacuse Syacuse University Syacuse Syacuse University Syacuse Syacu	MS in Human Computer Interaction	Rochester Institute of Technology	30% scholarship
MS in Information Systems Syracuse University \$5,000 per year  MS in Information Systems Syracuse University \$5,000 per year  MS in Management Audencia Business School \$9,000  MS in Management Information Systems Texes A&M University \$10,000 for 1 year  MS in Management Information Systems New York University \$10,000 for 1 year  MS in Management Information Systems New York University \$10,000 for 1 year  MS in Management Information Systems New York University \$10,000 for 1 year  MS in Management Information Systems University of Cincinnati \$2,000  MS in Management Information Systems University \$1,000  MS in Management Information Systems Arizona State University \$2,000 per annum  MS in Management Information System Arizona State University \$2,000 per annum  MS in Marketing Illinois Institute of Technology \$14,000  MS in Marketing Fordham University \$15,000 per annum  MS in Marketing Pound University \$10,000 per annum  MS in Marketing Pound University \$10,000 per annum  MS in Marketing Pound University \$10,000  MS in Marketing University \$2,000  MS in Marketing Pound University \$2,000  MS in Marketing Analytics Illinois Institute of Technology \$3,000  MS in Marketing Analytics Illinois Institute of Technology \$3,000  MS in Marketing Analytics Illinois Institute of Technology \$3,000  MS in Marketing Analytics Illinois Institute of Technology \$3,000  MS in Marketing Analytics Pound Illinois Institute of Technology \$3,000  MS in Machanical Engineering New York University \$6,000  MS in Machanical Engineering University \$1,000 per annum  MS in Pharmaceutics/Pharmacology University \$1,000 per annum  MS in Pharmaceutics/Pharmacology University \$1,000 per annum  MS in Robotics New York University \$1,000 per annum  MS in Robotics New York University \$1,000 per annum	MS in Information Systems	University of Texas at Austin	\$5,000
MS in Information Systems  Syracuse University  Audencia Business School  69,000  MS in Management Information Systems  Texas A&M University  \$10,000 for 1 year  MS in Management Information Systems  New York University  \$12,000  MS in Management Information Systems  New York University  \$14,000  MS in Management Information Systems  University of Cincinnati  \$2,000  MS in Management Information Systems  University of Cincinnati  \$2,000  MS in Management Information Systems  University of Cincinnati  University  S\$2,000 per annum  MS in Management Information Systems  Ms in Management Information Systems  Arizona State University  \$2,500/ Per Semester  Illinois institute of Technology  Illinois institute of Technology  Illinois institute of Technology  MS in Marketing  Pace University  \$5,000  MS in Marketing  Pace University  \$5,000  MS in Marketing  Purdue University  \$3,000  MS in Marketing  University of Maryland, College Park  \$2,000  MS in Marketing Analytics  Illinois institute of Technology  MS in Marketing Analytics  Illinois institute of Technology  MS in Marketing Analytics  MS in Machanical Engineering  New York University  \$6,000  MS in Machanical Engineering  New York University  S\$0,000  MS in Machanical Engineering  University of Florida  S\$15,000  MS in Machanical Engineering  University of Florida  S\$15,000  MS in Machanical Engineering  University of Minesota, Twin Citles  S\$15,000  MS in Pharmacy/Pharmacoultys/Pharmacology  University  MS in Pharmacy/Pharmacoultys/Pharmacology  University  MS in Robotics  New York University  S\$0,000  MS in Robotics  New York University  S\$0,000  MS in Robotics  New York University  S\$0,000  S\$1,000 per annum	MS in Information Systems	University of Maryland, College Park	\$12,000
MS in Management Information Systems Texas A&M University \$10,000 for 1 year  MS in Management Information Systems New York University \$12,000  MS in Management Information Systems New York University \$12,000  MS in Management Information Systems Stevens Institute of Technology \$14,000  MS in Management Information Systems University of Cincinnati \$2,000  MS in Management of Technology New York University \$6,000 per annum  MS in Management Information Systems University \$5,000 per annum  MS in Management Information System Arizona State University \$2,500/ Per Semester  MS in Marketing Illinois Institute of Technology \$14,000  MS in Marketing Prordham University \$15,000 per annum  MS in Marketing Prordham University \$10,000  MS in Marketing Purdue University \$10,000  MS in Marketing Purdue University \$10,000  MS in Marketing University \$3,000  MS in Marketing University \$3,000  MS in Marketing Analytics Illinois Institute of Technology \$3,500  MS in Marketing Analytics Illinois Institute of Technology \$3,500  MS in Marketing Analytics Illinois Institute of Technology \$3,500  MS in Mechanical Engineering Arizona State University \$6,000  MS in Mechanical Engineering Arizona State University \$6,000  MS in Mechanical Engineering New York University \$8,000  MS in Mechanical Engineering New York University \$8,000  MS in Mechanical Engineering University \$8,000  MS in Mechanical Engineering University \$6,000  MS in Mechanical Engineering University \$15,000  MS in Mechanical Engineering University \$15,000  MS in Mechanical Engineering University \$15,000  MS in Pharmacy/Pharmaceulics/Pharmacology Boston University \$15,000  MS in Pharmacy/Pharmaceulics/Pharmacology University Of Florida \$15,000  MS in Pharmacy/Pharmaceulics/Pharmacology University \$100 Minnesota, Twin Cities \$10,000 per annum  MS in Robotics New York University \$7,000 per annum  MS in Robotics New York University \$100,000 per annum	MS in Information Systems	Texas A&M University	\$10,500 per annum
MS in Management Information Systems New York University S12,000 MS in Management Information Systems Stevens Institute of Technology S14,000 MS in Management Information Systems University Officinnati S2,000 MS in Management Information Systems University Officinnati S2,000 MS in Management of Technology New York University S6,000 per annum MS in Management Information Systems Anzona State University S2,500/Per Semester MS in Marketing Illinois Institute of Technology MS in Marketing Fordham University S15,000 per annum MS in Marketing Pace University S15,000 MS in Marketing MS in Marketing Purdue University S10,000 MS in Marketing MS in Marketing Purdue University S10,000 MS in Marketing MS in Marketing WI University Officinal WI University S3,000 MS in Marketing MS in Marketing WI University S3,000 MS in Marketing MS in Marketing WI University S3,000 MS in Marketing MS in Marketing WI University S4,000 MS in Marketing MS in Marketing Wew York University S5,000 MS in Marketing MS in Mechanical Engineering Anziona State University S6,000 MS in Mechanical Engineering MS in Mechanical Engineering New York University S6,000 MS in Mechanical Engineering University S6,000 MS in Mechanical Engineering Wi Work University S6,000 MS in Mechanical Engineering University Floridia S15,000 MS in Pharmacov/Pharmacology Wi Winiversity S7,000 per annum MS in Pharmacov/Pharmacology University of Minnesota, Twin Ottes S10,000 MS in Robotics New York University S7,000 per annum MS in Robotics New York University S7,000 per annum MS in Robotics New York University S7,000 per annum	MS in Information Systems	Syracuse University	\$5,000 per year
Ms in Management Information Systems  Ms in Management Information Systems  Stevens Institute of Technology  Ms in Management Information Systems  Ms in Management Information Systems  University of Cincinnati  S2,000  Ms in Management Information Systems  University of Cincinnati  S2,000 per annum  Ms in Management Information System  Arizona State University  S2,500/ Per Semester  Ms in Management Information System  Arizona State University  S1,000 per annum  Ms in Marketing  Illinois Institute of Technology  S14,000  Ms in Marketing  Fordham University  S1,000 per annum  Ms in Marketing  Poec University  S5,000  Ms in Marketing  Purdue University  S3,000  Ms in Marketing  Purdue University of Manyland, College Park  S2,000  Ms in Marketing  Ms in Marketing  Analytics  Illinois Institute of Technology  S3,500  Ms in Marketing Analytics  Illinois Institute of Technology  S3,500  Ms in Marketing Analytics  Illinois Institute of Technology  S3,500  Ms in Mechanical Engineering  New York University  S6,000  Ms in Mechanical Engineering  Ms in Mechanical Engineering  New York University  S8,000  Ms in Mechanical Engineering  Arizona State University  S8,000  Ms in Mechanical Engineering  New York University  S8,000  Ms in Pharmacy/Pharmaceutics/Pharmacology  University of Florida  S10,000 per annum  Ms in Pharmacy/Pharmaceutics/Pharmacology  University of Minnesota, Twin Cities  S10,000 per annum  Ms in Robotics  New York University  S7,000 per annum  Ms in Robotics  New York University  S9,000	MS in Management	Audencia Business School	€9,000
Ms in Management Information Systems  Ms in Management Information Systems  University of Cincinnati  \$2,000  Ms in Management Information Systems  University of Cincinnati  \$2,000  Ms in Management of Technology  New York University  \$6,000 per annum  Ms in Management Information System  Arizona State University  \$14,000  Ms in Marketing  Illinois Institute of Technology  S14,000  Ms in Marketing  Fordham University  \$15,000 per annum  Ms in Marketing  Pace University  \$5,000  Ms in Marketing  Ms in Marketing  Purdue University  \$10,000  Ms in Marketing  University of Maryland, College Park  \$2,000  Ms in Marketing Analytics  Illinois Institute of Technology  S3,500  Ms in Mechanical Engineering  New York University  \$8,000  Ms in Mechanical Engineering  Ms in Mechanical Engineering  New York University  S8,000  Ms in Mechanical Engineering  University of Minnesota, Twin Cities  S10,000 per annum  Ms in Pharmacy/Pharmaceutics/Pharmacology  University of Minnesota, Twin Cities  S10,000 per annum  Ms in Robotics  New York University  S7,000 per annum  Ms in Robotics  New York University  S10,000 per annum  Ms in Robotics  New York University  S10,000 per annum	MS in Management Information Systems	Texas A&M University	\$10,000 for 1 year
MS in Management Information Systems MS in Management of Technology New York University S6,000 per annum MS in Management of Technology MS in Management Information System Arizona State University S1,000 per annum MS in Marketing Illinois Institute of Technology MS in Marketing Fordham University S1,000 per annum MS in Marketing Pace University S5,000 MS in Marketing Pace University S5,000 MS in Marketing Purdue University S1,000 MS in Marketing Purdue University S3,000 MS in Marketing MS in Marketing University of Maryland, College Park S2,000 MS in Marketing Analytics Illinois Institute of Technology MS in Mechanical Engineering New York University S8,000 MS in Mechanical Engineering Arizona State University S6,000 MS in Mechanical Engineering New York University S8,000 MS in Mechanical Engineering University of Florida S15,000 MS in Pharmacy/Pharmaceutics/Pharmacology University of Minnesota, Twin Cities S10,000 per annum MS in Pharmacy/Pharmaceutics/Pharmacology University of Minnesota, Twin Cities S10,000 per annum MS in Robotics New York University S7,000 per annum MS in Robotics New York University S9,000 MS in Robotics New York University S9,000	MS in Management Information Systems	New York University	\$12,000
MS in Management of Technology MS in Management Information System Arizona State University S1,000 per annum MS in Marketing MIllinois Institute of Technology MS in Marketing MS in Marketing Fordham University S15,000 per annum MS in Marketing Pace University S5,000 MS in Marketing MS in Marketing Pace University S10,000 MS in Marketing MS in Marketing Purdue University S10,000 MS in Marketing MS in Marketing Purdue University S3,000 MS in Marketing MS in Mechanical Engineering University S8,000 MS in Marchanical Engineering University S8,000 MS in Marchanical Engineering University S8,000 MS in Pharmacy/Pharmaceutics/Pharmacology Boston University S18,500 per annum MS in Robotics New York University S7,000 per annum MS in Robotics New York University S7,000 per annum MS in Robotics New York University S9,000 MS in Robotics New York University S9,000 MS in Software Engineering Pennsylvania State University S10,000 per annum	MS in Management Information Systems	Stevens Institute of Technology	\$14,000
MS in Management Information System  MS in Marketing  MI lilinois Institute of Technology  S14,000  MS in Marketing  Fordham University  S5,000 per annum  MS in Marketing  Pace University  S5,000  MS in Marketing  MS in Marketing  Purdue University  S5,000  MS in Marketing  MS in Marketing  Purdue University  S5,000  MS in Marketing  MS in Marketing  Purdue University  S5,000  MS in Marketing  MS in Marketing Analytics  Illinois Institute of Technology  S3,500  MS in Mechanical Engineering  New York University  S6,000  MS in Mechanical Engineering  MS in Mechanical Engineering  MS in Mechanical Engineering  MS in Mechanical Engineering  New York University  S8,000  MS in Mechanical Engineering  New York University  S8,000  MS in Mechanical Engineering  MS in Mechanical Engineering  New York University  S8,000  MS in Mechanical Engineering  MS in Mobotics  New York University  S7,000 per annum  MS in Robotics  New York University  S9,000  MS in Robotics  New York University  S10,000 per annum  MS in Robotics  New York University  S9,000	MS in Management Information Systems	University of Cincinnati	\$2,000
MS in Marketing MS in Marketing Fordham University S15,000 per annum MS in Marketing Pace University S5,000 MS in Marketing Purdue University S10,000 MS in Marketing Purdue University S3,000 MS in Marketing University of Maryland, College Park S2,000 MS in Marketing Analytics Illinois Institute of Technology S3,500 MS in Marketing Analytics Illinois Institute of Technology S3,500 MS in Mechanical Engineering New York University S6,000 MS in Mechanical Engineering Arizona State University S6,000 MS in Mechanical Engineering University of Southern California S10,000 per annum MS in Mechanical Engineering New York University S8,000 MS in Mechanical Engineering Arizona State University S8,000 MS in Mechanical Engineering University of Florida S15,000 MS in Pharmacy/Pharmaceutics/Pharmacology Boston University S18,500 per annum MS in Pharmacy/Pharmaceutics/Pharmacology University of Minnesota, Twin Cities S10,000 per annum MS in Robotics New York University S7,000 per annum MS in Robotics New York University S9,000 MS in Software Engineering Pennsylvania State University S10,000 per annum	MS in Management of Technology	New York University	\$6,000 per annum
MS in Marketing Fordham University \$15,000 per annum  MS in Marketing Pace University \$5,000  MS in Marketing Yeshiva University \$10,000  MS in Marketing Purdue University \$3,000  MS in Marketing Purdue University \$3,000  MS in Marketing Analytics University Maryland, College Park \$2,000  MS in Marketing Analytics Illinois Institute of Technology \$3,500  MS in Mechanical Engineering New York University \$8,000  MS in Mechanical Engineering Arizona State University \$6,000  MS in Mechanical Engineering University \$8,000  MS in Mechanical Engineering New York University \$8,000  MS in Mechanical Engineering New York University \$8,000  MS in Mechanical Engineering New York University \$8,000  MS in Mechanical Engineering Arizona State University \$8,000  MS in Mechanical Engineering Arizona State University \$6,000  MS in Mechanical Engineering University \$6,000  MS in Mechanical Engineering Arizona State University \$6,000  MS in Mechanical Engineering University \$15,000  MS in Pharmacy/Pharmaceutics/Pharmacology Boston University \$18,500 per annum  MS in Pharmacy/Pharmaceutics/Pharmacology University Minnesota, Twin Cities \$10,000 per annum  MS in Robotics New York University \$7,000 per annum  MS in Robotics New York University \$9,000  MS in Software Engineering Pennsylvania State University \$9,000	MS in Management Information System	Arizona State University	\$2,500/ Per Semester
MS in Marketing Pace University \$5,000  MS in Marketing Yeshiva University \$10,000  MS in Marketing Purdue University \$3,000  MS in Marketing University of Maryland. College Park \$2,000  MS in Marketing Analytics Illinois Institute of Technology \$3,500  MS in Marketing Analytics Illinois Institute of Technology \$3,500  MS in Mechanical Engineering New York University \$6,000  MS in Mechanical Engineering University \$6,000  MS in Mechanical Engineering University \$8,000  MS in Mechanical Engineering New York University \$8,000  MS in Mechanical Engineering New York University \$8,000  MS in Mechanical Engineering New York University \$8,000  MS in Mechanical Engineering Arizona State University \$8,000  MS in Mechanical Engineering Arizona State University \$6,000  MS in Mechanical Engineering University \$15,000  MS in Mechanical Engineering University \$18,000  MS in Pharmacy/Pharmaceutics/Pharmacology Boston University \$18,000  MS in Pharmacy/Pharmaceutics/Pharmacology University of Minnesota, Twin Cities \$10,000 per annum  MS in Robotics New York University \$7,000 per annum  MS in Robotics New York University \$9,000  MS in Robotics New York University \$9,000  MS in Robotics New York University \$9,000  MS in Software Engineering Pennsylvania State University \$10,000 per annum	MS in Marketing	Illinois Institute of Technology	\$14,000
MS in MarketingYeshiva University\$10,000MS in MarketingPurdue University\$3,000MS in MarketingUniversity of Maryland, College Park\$2,000MS in Marketing AnalyticsIllinois Institute of Technology\$3,500MS in Mechanical EngineeringNew York University\$8,000MS in Mechanical EngineeringArizona State University\$6,000MS in Mechanical EngineeringUniversity of Southern California\$10,000 per annumMS in Mechanical EngineeringNew York University\$8,000MS in Mechanical EngineeringNew York University\$6,000MS in Mechanical EngineeringArizona State University\$6,000MS in Mechanical EngineeringUniversity of Florida\$15,000MS in Pharmacy/PharmacologyBoston University\$18,500 per annumMS in Pharmacy/PharmacologyUniversity of Minnesota, Twin Cities\$10,000 per annumMS in RoboticsNew York University\$7,000 per annumMS in RoboticsNew York University\$7,000 per annumMS in RoboticsNew York University\$9,000MS in Software EngineeringPennsylvania State University\$10,000 per annum	MS in Marketing	Fordham University	\$15,000 per annum
MS in Marketing Purdue University \$3,000 MS in Marketing University of Maryland, College Park \$2,000 MS in Marketing Analytics Illinois Institute of Technology \$3,500 MS in Mechanical Engineering New York University \$8,000 MS in Mechanical Engineering Arizona State University \$6,000 MS in Mechanical Engineering University \$6,000 MS in Mechanical Engineering University \$8,000 MS in Mechanical Engineering New York University \$8,000 MS in Mechanical Engineering New York University \$8,000 MS in Mechanical Engineering New York University \$8,000 MS in Mechanical Engineering Arizona State University \$6,000 MS in Mechanical Engineering University \$6,000 MS in Mechanical Engineering University \$15,000 MS in Pharmacy/Pharmaceutics/Pharmacology Boston University \$18,500 per annum MS in Pharmacy/Pharmaceutics/Pharmacology University \$7,000 per annum MS in Robotics New York University \$7,000 per annum MS in Robotics New York University \$7,000 per annum MS in Robotics New York University \$9,000 MS in Robotics New York University \$9,000 MS in Software Engineering Pennsylvania State University \$10,000 per annum	MS in Marketing	Pace University	\$5,000
MS in Marketing MS in Marketing Analytics  Illinois Institute of Technology  S3,500  MS in Mechanical Engineering  New York University  \$8,000  MS in Mechanical Engineering  Arizona State University  \$6,000  MS in Mechanical Engineering  University of Southern California  S10,000 per annum  MS in Mechanical Engineering  New York University  \$8,000  MS in Mechanical Engineering  New York University  \$8,000  MS in Mechanical Engineering  Arizona State University  \$6,000  MS in Mechanical Engineering  Arizona State University  \$6,000  MS in Mechanical Engineering  University of Florida  \$15,000  MS in Pharmacy/Pharmaceutics/Pharmacology  Boston University  \$18,500 per annum  MS in Pharmacy/Pharmaceutics/Pharmacology  University of Minnesota, Twin Cities  \$10,000 per annum  MS in Robotics  New York University  \$7,000 per annum  MS in Robotics  New York University  \$9,000  MS in Robotics  New York University  \$9,000  MS in Robotics  New York University  \$10,000 per annum  MS in Robotics  New York University  \$9,000  MS in Software Engineering  Pennsylvania State University  \$10,000 per annum	MS in Marketing	Yeshiva University	\$10,000
MS in Marketing Analytics  MS in Mechanical Engineering  New York University  \$8,000  MS in Mechanical Engineering  Arizona State University  \$6,000  MS in Mechanical Engineering  University of Southern California  MS in Mechanical Engineering  New York University  \$8,000  MS in Mechanical Engineering  New York University  \$8,000  MS in Mechanical Engineering  New York University  \$8,000  MS in Mechanical Engineering  Arizona State University  \$6,000  MS in Mechanical Engineering  University of Florida  \$15,000  MS in Pharmacy/Pharmaceutics/Pharmacology  Boston University  \$18,500 per annum  MS in Pharmacy/Pharmaceutics/Pharmacology  University of Minnesota, Twin Cities  \$10,000 per annum  MS in Robotics  New York University  \$7,000 per annum  MS in Robotics  New York University  \$9,000  MS in Robotics  New York University  \$9,000  MS in Software Engineering  Pennsylvania State University  \$10,000 per annum	MS in Marketing	Purdue University	\$3,000
MS in Mechanical Engineering Arizona State University \$6,000 MS in Mechanical Engineering University of Southern California \$10,000 per annum MS in Mechanical Engineering New York University \$8,000 MS in Mechanical Engineering New York University \$8,000 MS in Mechanical Engineering New York University \$8,000 MS in Mechanical Engineering Arizona State University \$6,000 MS in Mechanical Engineering University of Florida \$15,000 MS in Pharmacy/Pharmaceutics/Pharmacology Boston University \$18,500 per annum MS in Pharmacy/Pharmaceutics/Pharmacology University of Minnesota, Twin Cities \$10,000 per annum MS in Robotics New York University \$7,000 per annum MS in Robotics New York University \$9,000 MS in Robotics New York University \$9,000 MS in Software Engineering Pennsylvania State University \$10,000 per annum	MS in Marketing	University of Maryland, College Park	\$2,000
MS in Mechanical Engineering Arizona State University \$6,000 MS in Mechanical Engineering University of Southern California \$10,000 per annum MS in Mechanical Engineering New York University \$8,000 MS in Mechanical Engineering Arizona State University \$6,000 MS in Mechanical Engineering Arizona State University \$6,000 MS in Mechanical Engineering University of Florida \$15,000 MS in Pharmacy/Pharmaceutics/Pharmacology Boston University \$18,500 per annum MS in Pharmacy/Pharmaceutics/Pharmacology University of Minnesota, Twin Cities \$10,000 per annum MS in Robotics New York University \$7,000 per annum MS in Robotics New York University \$9,000 MS in Robotics New York University \$9,000 MS in Software Engineering Pennsylvania State University	MS in Marketing Analytics	Illinois Institute of Technology	\$3,500
MS in Mechanical Engineering  New York University  \$8,000  MS in Mechanical Engineering  New York University  \$8,000  MS in Mechanical Engineering  New York University  \$8,000  MS in Mechanical Engineering  Arizona State University  \$6,000  MS in Mechanical Engineering  University of Florida  \$15,000  MS in Pharmacy/Pharmaceutics/Pharmacology  Boston University  \$18,500 per annum  MS in Pharmacy/Pharmaceutics/Pharmacology  University of Minnesota, Twin Cities  \$10,000 per annum  MS in Robotics  New York University  \$7,000 per annum  MS in Robotics  New York University  \$9,000  MS in Software Engineering  Pennsylvania State University  \$10,000 per annum	MS in Mechanical Engineering	New York University	\$8,000
MS in Mechanical Engineering New York University \$8,000 MS in Mechanical Engineering New York University \$6,000 MS in Mechanical Engineering Arizona State University \$6,000 MS in Mechanical Engineering University of Florida \$15,000 MS in Pharmacy/Pharmaceutics/Pharmacology Boston University \$18,500 per annum MS in Pharmacy/Pharmaceutics/Pharmacology University of Minnesota, Twin Cities \$10,000 per annum MS in Robotics New York University \$7,000 per annum MS in Robotics New York University \$9,000 MS in Software Engineering Pennsylvania State University \$10,000 per annum	MS in Mechanical Engineering	Arizona State University	\$6,000
MS in Mechanical Engineering  MS in Mechanical Engineering  Arizona State University  \$8,000  MS in Mechanical Engineering  University of Florida  \$15,000  MS in Pharmacy/Pharmaceutics/Pharmacology  Boston University  \$18,500 per annum  MS in Pharmacy/Pharmaceutics/Pharmacology  University of Minnesota, Twin Cities  \$10,000 per annum  MS in Robotics  New York University  \$7,000 per annum  MS in Robotics  New York University  \$9,000  MS in Software Engineering  Pennsylvania State University  \$10,000 per annum	MS in Mechanical Engineering	University of Southern California	\$10,000 per annum
MS in Mechanical Engineering Arizona State University \$6,000  MS in Mechanical Engineering University of Florida \$15,000  MS in Pharmacy/Pharmaceutics/Pharmacology Boston University \$18,500 per annum  MS in Pharmacy/Pharmaceutics/Pharmacology University of Minnesota, Twin Cities \$10,000 per annum  MS in Robotics New York University \$7,000 per annum  MS in Robotics New York University \$9,000  MS in Robotics Pennsylvania State University \$10,000 per annum	MS in Mechanical Engineering	New York University	\$8,000
MS in Mechanical Engineering University of Florida \$15,000  MS in Pharmacy/Pharmaceutics/Pharmacology Boston University \$18,500 per annum  MS in Pharmacy/Pharmaceutics/Pharmacology University of Minnesota, Twin Cities \$10,000 per annum  MS in Robotics New York University \$7,000 per annum  MS in Robotics New York University \$7,000 per annum  MS in Robotics New York University \$9,000  MS in Software Engineering Pennsylvania State University \$10,000 per annum	MS in Mechanical Engineering	New York University	\$8,000
MS in Pharmacy/Pharmaceutics/Pharmacology  MS in Pharmacy/Pharmaceutics/Pharmacology  University of Minnesota, Twin Cities  \$10,000 per annum  MS in Robotics  New York University  \$7,000 per annum  MS in Robotics  New York University  \$7,000 per annum  MS in Robotics  New York University  \$9,000  MS in Robotics  Pennsylvania State University  \$10,000 per annum	MS in Mechanical Engineering	Arizona State University	\$6,000
MS in Pharmacy/Pharmaceutics/Pharmacology University of Minnesota, Twin Cities \$10,000 per annum  New York University \$7,000 per annum  New York University \$7,000 per annum  New York University \$9,000  MS in Robotics New York University \$9,000  Pennsylvania State University \$10,000 per annum	MS in Mechanical Engineering	University of Florida	\$15,000
MS in Robotics  New York University  \$7,000 per annum  MS in Robotics  New York University  \$7,000 per annum  MS in Robotics  New York University  \$9,000  MS in Software Engineering  Pennsylvania State University  \$10,000 per annum	MS in Pharmacy/Pharmaceutics/Pharmacology	Boston University	\$18,500 per annum
MS in Robotics  New York University  \$7,000 per annum  New York University  \$9,000  MS in Software Engineering  Pennsylvania State University  \$10,000 per annum	MS in Pharmacy/Pharmaceutics/Pharmacology	University of Minnesota, Twin Cities	\$10,000 per annum
MS in Robotics  New York University  \$9,000  MS in Software Engineering  Pennsylvania State University  \$10,000 per annum	MS in Robotics	New York University	\$7,000 per annum
MS in Software Engineering Pennsylvania State University \$10,000 per annum	MS in Robotics	New York University	\$7,000 per annum
	MS in Robotics	New York University	\$9,000
MS in Software Engineering Fordham University \$10,000 per annum	MS in Software Engineering	Pennsylvania State University	\$10,000 per annum
	MS in Software Engineering	Fordham University	\$10,000 per annum



# **Computer Science | Software Engineering**

	9			
UNIVERSITY NAME	COUNTRY	GRE	IELTS TOEFL	GPA
Georgia Institute of Technology		322	111	3.2
Georgia Institute of Technology		325	112	3.4
Columbia University		317	114	3.8
University of California, Los Angeles		311	106	3.8
University of Illinois Urbana-Champaign		318	108	3.6
University of Illinois Urbana-Champaign		314	105	3.8
University of Illinois Urbana-Champaign		308	107	3.7
University of California, Irvine		318	108	3.6
University of California, Irvine		307	103	3.5
Purdue University		310	7.5	3.7
Stony Brook University		321	108	3.8
Stony Brook University		324	116	3.7
University of Massachusetts Amherst		306	100	3.1
University of Massachusetts Amherst		301	98	3.6
University of Massachusetts Amherst		313	106	3.5
New York University		315	112	3.7
University of Southern California		314	105	3.8
University of Southern California		302	96	3.6
University of Southern California		307	103	3.5
University of Southern California		308	106	3.8
University of Southern California		313	103	3.8
University of Southern California		316	98	3.7
Pennsylvania State University		308	7	3.7
North Carolina State University		313	103	3.8
North Carolina State University		320	111	3.7
North Carolina State University		314	114	3.9
North Carolina State University		320	102	3.6
University of Colorado Boulder		308	106	3.8
University of Colorado Boulder		309	7.5	3.4
Northeastern University		290	93	3.5
Arizona State University		312	106	3.8
Illinois Institute of Technology		294	92	3.6
State University of New York at Buffalo		308	7	3.7
Virginia Polytechnic Institute and State University		308	7	3.7
Virginia Polytechnic Institute and State University		308	106	3.8
University of California, Santa Cruz		308	105	3.8
University of California, Davis		310	107	3.6
University of California, Davis		312	109	3.7
Johns Hopkins University		324	109	3.2
New York University		313	103	3.8
New York University		308	7	3.7
University of Chicago		321	117	3.7
University of Texas at Dallas		308	7	3.7
Ohio University		308	7	3.7
Indiana University Bloomington		308	7	3.7
Indiana University Bloomington		303	100	3.5
Indiana University Bloomington		308	106	3.8
Indiana University Bloomington		309	7.5	3.4
Ohio State University		300	99	3.8
Ohio State University		308	106	3.8
Syracuse University		309	115	3.5





My experience with Collegepond has been amazing. The website and app allowed me to track my application progress and manage everything conveniently from home. The specialized faculties helped craft perfect documents for top universities. The systematic approach and guidance from the entire team made the entire process smooth, right from admission to visa, etc. Special thanks to my Student Coordinator and Collegepond team for their support. I highly recommend Collegepond for anyone starting the international admissions process.

# DID YOU KNOW? IMPORTANT FACTS ABOUT AUSTRALIA



- Australia has one of the top-most educational systems in the world, with 22,000 courses offered across 1100 institutions.
- Australia welcomes half a million students every year.
- All international student rights are protected under the Australian Education Services for Overseas Students (ESOS) Act 2000.
- Australian government offers ample grants, scholarships, and bursaries to students from India and other countries to help them reduce their tuition fees.





Enrolling in Collegepond game-changer for my study abroad plans. With uncertainty about which universities to apply to, their guidance proved indispensable. They helped me clarify my goals, provided valuable insights on universities, and tailored recommendations to match my interests. Their expertise in improving application materials enhanced my chances of acceptance. Thanks to their support, I received offers from top universities and confidently chose the perfect fit. I highly recommend Collegepond for anyone seeking reliable guidance and a successful study abroad experience.

### **Data Science**

UNIVERSITY NAME	COUNTRY	GRE	IELTS TOEFL	GPA
			•	
Carnegie Mellon University		324	107	3.8
Carnegie Mellon University		326 NA	107	3.9 3.9
Calumbia University			107	
Columbia University		315		3.9
University of California, Los Angeles		320	107	3.7
Johns Hopkins University		320 325	107	3.6 3.8
University of Pennsylvania  New York University		318	107	3.9
University of Michigan, Ann Arbor		311	107	3.8
University of Michigan, Ann Arbor		302	107	3.6
University of Michigan, Ann Arbor		328	107	3.6
Indiana University Bloomington		308	107	3.7
Indiana University Bloomington		314	107	3.5
Indiana University Bloomington		302	107	3.6
University of Southern California		322	107	3.9
University of Southern California		312	107	3.3
University of Southern California		310	107	3.6
University of Washington		317	107	3.8
University of Washington		NA	110	3.6
University of Washington		312	109	3.7
University of Colorado Boulder		315	107	3.5
University of Colorado Boulder		311	100	3.6
University of San Francisco		305	107	3.6
University of San Francisco		318	107	3.5
Worcester Polytechnic Institute		302	107	3.5
Worcester Polytechnic Institute		303	107	3.6
University of Rochester		313	107	3.6
Rutgers University		313	107	3.6
Rutgers University		314	107	3.5
San José State University		303	107	3.6
Georgetown University		320	107	3.5
Illinois Institute of Technology		314	107	3.5
University of Arizona		304	107	3.7
University of Arizona		309	107	3.4
University of Arizona		303	107	3.6
Syracuse University		309	107	3.4
Syracuse University		302	107	3.6
University at Buffalo		303	107	3.6
University at Buffalo		304	107	3.7
University of California, Irvine		310	107	3.6
University of California, Irvine		314	107	3.5
University of Wisconsin-Madison		313	107	3.5
University of California, San Diego		315	107	3.5
University of California, San Diego		328	107	3.6
University of Maryland, College Park		309	107	3.4
University College London		318	107	3.7
University of Bath		318	107	3.2
Deakin University	***	NA	107	3.5
University of Waterloo	[#I	NA	107	3.7
Ryerson University	[#]	NA	107	3.7





Recommended by my sister, I turned to Collegepond for study abroad counselling. The skilled counsellors assisted me in crafting my application documents, with special mention to my Student Counsellor. She addressed my concerns promptly and resolved any issues that arose. Her exceptional responsiveness made a significant difference. Thanks to their guidance, I have secured admission to the University of Southern California's graduate program. I am grateful to the wonderful Collegepond team and eagerly look forward to a positive experience ahead.

# DID YOU KNOW? IMPORTANT FACTS ABOUT CANADA



- 28 Canadian universities appear in QS World University Rankings 2022.
- Canadian Universities promote a multi-cultural vibrant campus life, impressive infrastructure, and various clubs and events to broaden your horizon.
- Indian students can choose from than 200 scholarships to manage their study costs in Canada.
- Many scholarships cover 100% tuition and living costs.
- Canada is the sixth safest country in the world according to the Global Peace Index 2022.

# Shankh Suri COLUMBIA UNIVERSITY IN THE CITY OF NEW YORK Masters in Data Science



Collegepond has been extremely effective in enabling me to get an admit from Columbia University. They have provided just about all the support and tools required to apply to a master's programme, right from regular mentor check-ins to seminars explaining the different steps in the application journey. I never once felt overwhelmed while I was applying to the universities due to the steady support system, they have established via Converge. I am really grateful to the entire Collegepond team for their assistance. I wholeheartedly recommend Collegepond to any graduate school applicant.

# Management Information Systems | MEM | MSIS | MISM | MOT

UNIVERSITY NAME	COUNTRY	GRE	IELTS TOEFL	GPA
Stanford University		322	113	3.9
University of California, Berkeley		319	110	3.6
Carnegie Mellon University		317	115	3.4
Carnegie Mellon University		316	108	3.7
Carnegie Mellon University		318	117	3.5
Carnegie Mellon University		312	113	3.5
Carnegie Mellon University		306	107	3.8
Carnegie Mellon University		312	106	3.6
Carnegie Mellon University		317	97	3.6
Cornell University		304	102	3.5
Cornell University		311	100	3.8
Cornell University		312	106	3.6
Cornell University		319	109	3.7
Duke University		304	102	3.5
Duke University		311	106	3.8
Duke University		319	114	3.5
Duke University		325	96	3.8
Duke University		282	7.5	3.5
Dartmouth University		319	114	3.5
Dartmouth University		330	106	3.2
Dartmouth University		325	114	3.4
Yale University		NA	114	3.5
Kelley School of Business at Indiana University		319	106	3.7
Kelley School of Business at Indiana University		317	113	3.6
Kelley School of Business at Indiana University		319	109	3.7
University of Illinois Urbana-Champaign		314	104	3.6
University of Illinois Urbana-Champaign		302	104	3.6
University of Illinois Urbana-Champaign		311	111	3.8
University of Illinois Urbana-Champaign		319	109	3.7
University of Illinois Urbana-Champaign		302	8	3.5
University of Illinois Urbana-Champaign		316	106	3.7
University of Illinois Urbana-Champaign		311	103	3.8
University of Texas at Austin		312	103	3.5
University of Texas at Austin		303	100	3.6
Texas A&M University		312	113	3.5
Texas A&M University		312	104	3.7
Texas A&M University		317	113	3.6
Texas A&M University		316	106	3.7
University of Maryland, College Park		308	101	3.4
University of Maryland, College Park		314	97	3.6
University of Maryland, College Park		313	104	3.6
University of Maryland, College Park		307	98	3.8
Syracuse University		294	92	3.4
Syracuse University		294	90	3.4
Rutgers University		304	105	3.5
University of North Carolina at Chapel Hill		310	103	3.4
University of Wisconsin-Madison		290	97	3.5
University of Wisconsin-Madison		307	98	3.8
University of Wisconsin-Madison		311	103	3.8
Northeastern University		302	94	3.5





It was a good experience with Collegepond. Their GRE test prep helped me boost my GRE score by 10 points within a month of joining the program. For SOP, the counsellor helped me ideate and storyboard a great SOP that helped me score an admit to the dream schools I applied to. My student coordinator was super helpful with addressing any open questions. I would highly recommend to other students going for overseas education.

# DID YOU KNOW? IMPORTANT FACTS ABOUT IRELAND



- Ireland has a rich tradition of research and innovation.
- The Government of Ireland's sustained investment in research has inspired Irish and international students over the years and made it one of the highest student participations in the world.
- Most Irish universities and their courses are internationally recognized.
- All courses developed for international students are closely monitored by the Irish educational authorities to ensure their quality.





The whole study abroad process is undoubtedly very overwhelming – GRE, TOEFL, university shortlisting, LORs, SOP, resume, applications and everything in between. Amidst the chaos and confusion, Collegepond served as a source of guidance and direction. Their highly structured modules and experienced counsellors have helped me get through this journey in a seamless and efficient manner. A huge shoutout to the entire team for the best advice, flawlessly drafted documents, prompt responses to even my most absurd questions and more importantly, for always being there.

# Management Information Systems | MEM | MSIS | MISM | MOT

UNIVERSITY NAME	COUNTRY	GRE	IELTS TOEFL	GPA
Northeastern University		304	113	3.6
Northeastern University		294	90	3.4
Purdue University		316	8	3.1
Purdue University		320	112	3.5
University of Cincinnati		301	107	3.4
University of Washington		316	108	3.7
University of Washington		317	106	3.7
University of Washington		317	105	3.6
University of Washington		317	113	3.6
University of Washington		310	104	3.9
University of Washington		316	106	3.7
University of Washington		315	105	3.4
University of South Florida		294	92	3.4
University of Arizona, Eller College of Management		312	113	3.5
University of Arizona, Eller College of Management		314	97	3.6
University of Arizona, Eller College of Management		313	104	3.6
New York University		315	110	3.6
New York University		317	113	3.6
New York University		311	103	3.6
New York University		302	94	3.5
Northwestern University		304	102	3.5
Northwestern University		302	114	3.5
Arizona State University		301	100	3.5
Arizona State University		315	110	3.5
Johns Hopkins University		315	110	3.6
Johns Hopkins University		312	110	3.5
University of Illinois Chicago		302	94	3.5
University of Texas at Dallas		307	98	3.8
University of Texas at Dallas		294	90	3.4
North Carolina State University		293	88	3.6
North Carolina State University		304	99	3.6
University of San Francisco		318	101	3.5
University of Michigan, Ann Arbor		304	105	3.5
University of Massachusetts Amherst		304	110	3.6
University of Massachusetts Amherst		311	111	3.8
Lehigh University		304	100	3.6
San José State University		310	103	3.5
Case Western Reserve University		304	105	3.5
University of Pittsburgh		304	105	3.5
University of Colorado Boulder		NA 707	100	3.4
McGill University	[8]	303	100	3.6
University of Waterloo	[9]	329	7.5	3.6
University of Ottawa	[9]	NA NA	7	3.4
Northeastern University, Toronto	[4]	NA NA	8	3.6
Ontario Tech University		NA NA	114	3.5
University of Sheffield		NA 314	6.5 7.5	3.5 3.6
University College Dublin		NA	7.5 8	3.7
Monash University  Delft University of Technology			105	3.7
Dent Officerate of Technology		324	105	3.0





Although it's a tedious process, I am truly ecstatic by my entire application process with the consistent assistance from Collegepond. The appointed counselors at Collegepond provided me with excellent guidance and support, right from university selection to the SOP drafting and Visa process. They have made an effective usage of digital media via Converge application and even conducted several webinars during the crunch time. A special thanks to Collegepond team for guiding and encouraging me to make the right decisions. Thank you very much Collegepond!

# DID YOU KNOW? IMPORTANT FACTS ABOUT NEW ZEALAND



- All study programs are monitored by New Zealand Qualifications Authority to maintain their international standards.
- New Zealand invests in research and assures a curriculum that balances traditional pedagogy and changing trends.
- Some popular research areas include agriculture, computer science, healthcare, physics, engineering, and geology.
- Many research programs are supported by government-led scholarships.
- Living expenses and tuition fees are lesser than in the UK, US, Canada, and Australia.





Once a Collegepond alumni recommended me to join the Collegepond. Collegepond helped me immensely throughout my application process. All the counselors were very helpful and co-operative. They drafted top-class SOPs and LORs. Also, ample resources are available on Converge app which cleared all my doubts regarding the application process. I would like to thank the entire Collegepond team for helping me in my whole journey. I'd surely recommend Collegepond to all my juniors.

### Construction Management | Civil Engineering

UNIVERSITY NAME	COUNTRY	GRE	IELTS TOEFL	GPA
Texas A&M University		302	108	3.3
University of Southern California		319	111	3.7
Georgia Institute of Technology		302	108	3.3
Georgia Institute of Technology		318	111	3.7
Columbia University		311	7.5	3.6
Purdue University		321	111	3.8
Carnegie Mellon University		317	111	3.8
University of Illinois Urbana-Champaign		326	110	3.7
New York University		302	108	3.3
New York University		326	107	3.7
Arizona State University		NA	109	3
Arizona State University		NA	115	3.5
Virginia Polytechnic Institute and State University		311	7.5	3.6
Pennsylvania State University		311	7.5	3.4
Northeastern University		302	108	3.3
Stevens Institute of Technology		311	7.5	3.6
University of British Columbia	[#I	302	8	3.6
University College Dublin		300	7.5	3.6
Delft University of Technology	=	NA	7	3.6
University of Adelaide		290	7.5	3.4
University College London	SA.	NA	7.5	3.2
City University of London		NA	7.5	3.2
Birmingham City University	SA.	NA	7.5	3.2

### **Human Computer Interaction**

UNIVERSITY NAME	COUNTRY	GRE	IELTS TOEFL	GPA
Carnegie Mellon University		320	116	3.5
University of Washington		NA	110	3.5
University of Michigan, Ann Arbor		NA	8	3.7
University of Texas at Austin		NA	109	3.6
Indiana University Bloomington		NA	113	3.5
Georgia Institute of Technology		324	109	3.8
University of California, Santa Cruz		NA	101	3.8
University of Maryland, College Park		317	111	3.8
University of Maryland, College Park		NA	8	3.7
University of Maryland, College Park		NA	113	3.5
Pratt Institute		NA	8	3.7
Pratt Institute		NA	113	3.5
Purdue University		NA	113	3.5
Savannah College of Art and Design		320	115	3.6
Cornell University		317	111	3.8
Indiana University-Purdue University Indianapolis		NA	8	3.7
University of Toronto	191	NA	8	3.7
University of Sydney		312	80	3.6





I highly recommend Collegepond for anyone seeking counselling for masters. From my first appointment, I knew that I was in good hands. The counsellors at Collegepond are compassionate and knowledgeable. Their expertise in various processes for Masters allowed us to work together to find the approaches that were most effective for me. Their resources have been incredibly helpful in supplementing my one-on-one sessions and connecting with others who are on a similar journey. Overall, I cannot recommend Collegepond enough. Their team of counsellors is truly exceptional, and I am grateful for the positive impact they have had on my life.

# DID YOU KNOW? IMPORTANT FACTS ABOUT FRANCE



- France is known to be one of the most student-friendly countries.
- It stood 5th on the list of the countries with the best educational systems - 2021 Best Countries Report published by the World Population Review. The US, the UK, Germany, and Canada are four countries preceding France on this list!
- Most French institutions provide a waiver on the English language proficiency test, GRE, GMAT and other tests.
- Tuition fees in France is considered one of the lowest compared to other countries.

# Pranali Raorane W UNIVERSITY of WASHINGTON Masters in Human Computer Interaction



I am so glad to be able to share my experience with Collegepond. I was anxious about applying to US universities and was unsure whether my background would make me a good fit. Collegepond team reassured and encouraged me. Right from the documentation to the post-admit process, they have been extremely helpful and supportive. I would especially like to mention my student coordinator, who went out of her way to help me during the process. Collegepond was instrumental in me receiving my dream admit from the University of Washington and helped build my confidence as I embark upon a new iournev.

# **Electrical Engineering | ECE**

Licetifed Engineering   Let				
UNIVERSITY NAME	COUNTRY	GRE	IELTS TOEFL	GPA
Columbia University		332	7.5	3.6
Carnegie Mellon University		317	109	3.5
Carnegie Mellon University		319	105	3.7
University of Michigan, Ann Arbor		315	102	3.9
University of Pennsylvania		328	8	3.1
University of Pennsylvania		298	7	3.5
Georgia Institute of Technology		319	105	3.8
Georgia Institute of Technology		321	109	3.9
University of California, Los Angeles		319	105	3.9
University of California, Los Angeles		310	105	3.6
University of California, San Diego		324	105	3.5
University of California, San Diego		319	105	3.5
University of California, San Diego		332	7.5	3.8
University of California, San Diego		321	109	3.9
University of Southern California		328	8	3.9
University of Southern California		332	7.5	3.9
University of Southern California		321	109	3.9
University of Illinois Urbana-Champaign		315	7	3.9
Texas A&M University		332	7.5	3.7
Cornell University		323	104	3.7
Virginia Polytechnic and State University		322	106	3.7
Virginia Polytechnic and State University		304	103	3.2
North Carolina State University		304	103	3.2
North Carolina State University		328	8	3.6
Purdue University		324	105	3.5
University Of Maryland, College Park		295	101	3.5
University of Texas at Austin		320	105	3.8
Northeastern University		298	7	3.5
New York University		304	103	3.2
New York University		328	8	3.1
University of Pittsburgh		312	109	3
University of Washington		319	104	3.7
University of Minnesota, Twin Cities		328	8	3.7
University of California, Irvine		323	111	3.5
Stony Brook University		312	109	3
Stony Brook University		304	103	3.2
University of Colorado Boulder		328	8	3.2
University of Colorado Boulder		298	7	3.5
Rutgers University		313	108	3.7
University of Massachusetts Amherst		328	8	3.8
Ohio State University		312	111	3.5
Indiana University-Purdue University Indianapolis		319	116	3.4
University of California, Davis		328	8	3.5
Ohio State University		328	8	3.8
University of Wisconsin-Madison		319	104	3.8
Imperial College London		323	101	3.4
University of Waterloo	[el	316	104	3.8
University of Toronto	[#I	315	7	3.9
University of British Columbia	[el	315	7	3.9
University of Windsor	[8]	NA	7	3.4
Delft University of Technology	=	315	107	3.5
University College Dublin	11	NA	7	3.8
Monash University		NA	6	3.7
ETH Zürich		328	118	3.7

# Krish Mankar Imperial College Lo





I enrolled with Collegepond on the recommendation of my friends, and it has ended up being a very fruitful decision. From setting me on the right path to ensuring I have the best possible resources, Collegepond has been there throughout the journey. From aiding in the process of narrowing down target universities to structuring a customized profile relevant to each university, Collegepond, through their Converge App have helped every step of the way. The assistance and guidance provided by the counsellors has made this application process very straightforward and has helped reduce the load in this stressful time.

# DID YOU KNOW? IMPORTANT FACTS ABOUT GERMANY



- Most public universities in Germany have embraced tuition-free education in 2014.
   They all charge a small administrative fee.
- Education in German Universities is free of cost for both Germans and non-Germans.
- There are over 400 officially recognized universities in Germany, and they offer more than 17,000 study programs.
- Every year, more than 5,600 international students complete their doctorate degrees.
- International students can work part-time during their studies to earn an extra income.

Janavi Khochare

Georgia Tech. Masters in Electrical and Computer Engineering



I was intimidated by the application procedure, but Collegepond's excellent services helped me through it. Right from deciding which specialization to pursue to understanding the process and applying to universities, they provided all the support and resources needed to put my best foot forward. Collegepond's counsellors assisted me in writing exceptional SOPs, LORs, and resumes. The entire application process was made easier by counsellors who were easily available and patiently answered all my questions about the application. I'd like to express my gratitude to the entire team for their efforts in assisting me to get into the institution of my choice!



# Finance | Financial Engineering | Quantitative finance

UNIVERSITY NAME	COUNTRY	GRE GMAT	IELTS TOEFL	GPA
Massachusetts Institute of Technology		335	113	3.6
Columbia University		315	112	3.9
Carnegie Mellon University		328	113	3.6
University of Illinois Urbana-Champaign		317	102	3.3
University of Illinois Urbana-Champaign		305	104	3.5
Georgia Institute of Technology		330	8.5	3.5
Georgia Institute of Technology		320	115	3.4
University of Maryland, College Park		NA	8	3.5
University of Maryland, College Park		315	100	3.5
University of Southern California		318	109	3.4
New York University		311	95	3.7
New York University		317	96	3.3
University of Texas at Dallas		310	106	3.8
University of Texas at Dallas		312	104	3.8
Boston University		311	95	3.7
Fordham University		293	8	3.5
Fordham University		302	98	3
Bentley University		NA	7	3.3
University of Rochester		310	106	3.8
University of Rochester		317	96	3.3
University of Rochester		312	96	3.5
University of Rochester		310	103	3.5
University of Colorado Boulder		NA	7.5	3.3
Northeastern University		316	8	3.8
Purdue University		308	98	3.3
Rutgers University		330	8.5	3.5
Rutgers University		311	95	3.7
Rutgers University		303	99	3.8
University of California, Los Angeles		333	117	3.6
Ohio State University		310	106	3.8
University of Cincinnati		308	90	3.3
City University of New York		NA	7	3.5
Illinois Institute of Technology		NA	6.5	3.4
Rensselaer Polytechnic Institute		315	100	3.2
George Washington University		NA	7	3.5
University of Illinois Chicago		308	90	3.3
North Carolina State University		323	105	3.6
Cornell University		333	113	3.6
University at Buffalo		310	96	3.8
University of Illinois Urbana-Champaign		310	106	3.8
State University of New York at Buffalo		310	106	3.8
State University of New York at Buffalo		313	105	3.6
Arizona State University		317	96	3.3
Baruch College		293	8	3.5
Babson College		NA	96	3.5
Imperial College London		620	8	3.2
University of Warwick	\$ <del>\</del> \$	620	8	3.2
King's College London	SE	293	8	3.5
University of Cambridge		NA	109	3.7
Kingston University	S <mark>S</mark>	NA	6.0	3.6





It was a great experience. The application related stress completely goes away when Collegepond is working along with you. They support in every possible way like forex cards support, education loan support, VISA support, every application related document support and support from the pre-enrolled Collegepond students.

# DID YOU KNOW? IMPORTANT FACTS ABOUT NETHERLANDS



- The cost of studying in the Netherlands is more affordable than many other English-speaking countries like the US and the UK.
- 7 universities from the Netherlands feature in the top 100 rankings.
- There are numerous part-time jobs available for students while studying and they help them cover their living costs in the country.
- Students have many scholarships to choose from to cover their living costs in the country.





I am extremely grateful to have come across Collegepond. What I appreciated the most is that instead of just spoon-feeding you, they enable you to prepare things yourself, while being by your side throughout, providing guidance and support whenever required. Their team is compartmentalized based on area of expertise, so each counsellor is the finest at what they're doing. I highly appreciate the assistance and response time of the SOP and LOR counsellors, and the student coordinator. The process of studying abroad can be overwhelming and daunting, but Collegepond successfully streamlines it and helps you sail through smoothly.



# Finance | Financial Engineering | Quantitative finance

UNIVERSITY NAME	COUNTRY	GRE GMAT	IELTS TOEFL	GPA
University of Strathclyde	ş	NA	106	3.6
University of Bristol	<b>\$</b>	NA	6.5	3.5
Manchester Metropolitan University	S <sub>E</sub>	NA	107	3.7
University of Glasgow	\$ <del> </del>	NA	8.5	3.4
Queen Mary University of London	¥ <mark>₹</mark>	NA	8	3.5
London School of Economics and Political Science	SE	730	8	3.5
University of Leeds	S <mark>-</mark>	NA	8	3.6
McGill University	[#I	323	8	3.9
York University	[#I	311	7	3.8
Simon Fraser University	[4]	312	7	3.7
George Brown College	[#I	NA	6.5	3.5
Grenoble Ecole de Management	11	323	8	3.9
ESCP Business School	11	323	8	3.9
EDHEC Business School	11	323	8	3.9
Trinity College Dublin		293	8	3.5
Trinity College Dublin		305	7	3.6
University College Dublin	11	NA	7.5	3.6
WHU - Otto Beisheim School of Management		315	7	3.5
National University of Singapore	Ø	620	8	3.2
IE Business School	5	309	7.5	3.4

# Pharmacy (Drug Regulatory Affairs | Pharmaceutics | Pharmacology)

UNIVERSITY NAME	COUNTRY	GRE	IELTS TOEFL	GPA
University of Southern California		NA	103	3.9
University of Southern California		NA	112	3.5
University of Michigan, Ann Arbor		NA	103	3.8
Massachusetts College of Pharmacy and Health Sciences		301	103	3.2
Massachusetts College of Pharmacy and Health Sciences		300	100	3
University of Minnesota, Twin Cities		314	103	3.9
Boston University		NA	100	3.2
State University of New York at Buffalo		301	7.5	3.8
State University of New York at Buffalo		307	7	3.4
Rutgers University		304	102	3.5
Rutgers University		309	105	3.8
Indiana University Bloomington		301	96	3.7
Northeastern University		301	103	3.2
Northeastern University		310	102	3
Imperial College London		NA	8	3.3
University College London		NA	8	3.9
King's College London		NA	8	3.3
King's College London		NA	7.5	3.1
University of Warwick	N N	NA	7	3.4
University of Glasgow		NA	7	3.5
University of Toronto	[#I	NA	8	3.6
Trinity College Dublin		NA	8	3.3
Trinity College Dublin		NA	8	3.5
National College of Ireland	11	NA	7.5	3.1





I had a wonderful experience with Collegepond. The best part about the counselling process with Collegepond was the systematic process and the timely response by all the counsellors. The Converge app is also a great platform with all necessary services for students. The App helps you connect with the counsellors when you have any doubts, and the counsellors are proactive in responding. I am thankful to Collegepond for helping me.

# DID YOU KNOW? IMPORTANT FACTS ABOUT SWITZERLAND



- Switzerland is home to 12 cantonal universities, 9 universities of applied science and arts, 20 universities of teaching education and 2 federal institutes of technology.
- As per Swiss Federal Statistical Office, the number of international students in Switzerland in 2022 was 74,440.
- The language of instruction to study in Switzerland are German, French, Italian/Romash and English.
- As per Trading Economics, Switzerland has an unemployability rate of 1.9% (May 2023).

# Namrata Acharya MASSACHUSETTS COLLEGE of PHARMACY and HEALTH SCIENCE Masters in Pharmacy



I heard about Collegepond from my close friend who said that they are the best counsellors and after experiencing the journey, I can say without a doubt that indeed they are. The counsellors know how to expertly handle, guide and channel the students in the right direction. They helped me showcase my strengths with brilliance. With them, I have gained everything I can hope for and more. A big thank you to the great team!

# Analytics (Business | Data | Marketing)

COUNTRY	GRE	IELTS TOEFL	GPA
	321	110	3.8
	314	109	3.8
	321	110	3.8
	321	96	3.7
	319	96	3.7
	321	112	3.8
	312	7	3.6
	290	113	3.5
	321	103	3.5
	318	8	3.6
	323	108	3.4
	318	8	3.6
	321	103	3.5
	312	103	3.5
	NA	8	3.6
	NA	7	3.6
	319	7.5	3.7
	318	8	3.6
	NA	108	3.5
	NA	108	3.6
	312	8	3.5
	310	110	3.7
	315	100	3.4
	320	103	3.5
	309	104	3.6
	312	7	3.6
	290	7	3.5
	310	104	3.9
	308	7.5	3.8
	309	8	3.5
	NA	7	3
	NA	96	3.1
	NA	7.5	3.5
	NA	100	3.5
	312	100	3.6
	319	106	3.7
	305	7.5	3.4
	323	108	3.4
	300	97	3.4
	319	105	3.2
	NA	7.5	3.5
	312	7	3.6
	330	120	3.5
	NA	8	3.8
	NA	8	3.8
	322	7.5	3.5
	291	7	3.5
		321 314 314 321 321 321 321 339 321 312 290 321 318 323 318 323 318 321 318 321 318 321 319 319 319 318 319 319 3110 315 320 309 3112 310 310 315 320 309 3112 310 308 309 3112 310 308 309 3112 310 308 309 3112 310 308 309 3112 310 308 309 3112 310 308 309 3112 310 308 309 3112 310 308 309 3112 310 310 308 309 3112 310 3110 308 309 3112 3110 308 309 3112 3110 308 309 309 3112 3110 308 309 309 3112 3110 3110 308 309 309 3110 3110 308 309 309 3110 308 309 309 3110 3110 308 309 309 3110 3110 308 309 309 3110 308 309 309 3110 3110 308 309 309 3110 3110 3110 3110 3110 3110 3	321 110 110 110 110 110 110 110 110 110 1





Choosing Collegepond based on my friend's recommendation turned out to be one of the best decisions for my journey. The Collegepond app made the application process much easier. I'm grateful to Sumit Sir for his assistance with the loan process. He was available anytime I had doubts, providing prompt clarification. Enrolling in Collegepond has proven to be extremely fruitful for me

# DID YOU KNOW? IMPORTANT FACTS ABOUT SINGAPORE



- Singapore has topped the Organization for Economic Co-operation and Development (OECD)'s Global Program for International Student Assessment (PISA) Survey for several years. This survey evaluates the efficiency and quality of school systems.
- English is one of the official languages of Singapore. It is a medium of instruction in most universities and colleges, which makes the country one of the popular study abroad destinations.
- Many universities in Singapore have partnered with top universities in Canada, US, UK, and Australia, which helps students to gain global exposure while studying.

# Aag

Aagam Shah
Carnegie Mellon University
Masters in Business Analytics




Collegepond's guidance and advice have been invaluable and significantly impacted my application journey. From helping me identify the right programs and universities to reviewing my application materials and providing constructive feedback, they have gone above & beyond to ensure that my application was the best it could be. Their attention to detail and commitment to excellence have truly impressed me. I am grateful for the resources opportunities they provided, which have helped me gain admission to the program of my choice and prepared me for success in my future academic endeavours.

# Analytics (Business | Data | Marketing)

UNIVERSITY NAME	COUNTRY	GRE	IELTS TOEFL	GPA
Queen Mary University of London	\$ <mark>\</mark>	319	8	3.5
Queen Mary University of London		286	100	3.4
Monash University		NA	7.5	3.5
Deakin University		NA	7.5	3.4
George Brown College	[#]	311	8	3.6
Western University	[#]	290	101	3.5
University of Toronto	[#]	300	105	3.5
University of Windsor	[#]	NA	7	3.5
University College Dublin	11	314	8	3.8
University College Dublin	11	315	8	3.5
University College Dublin	<b>II</b>	317	7	3.7
Trinity College Dublin	11	307	8.5	3.8
Dublin Business School	11	NA	7	3.5
EDHEC Business School	11	313	101	3.8
ESSEC Business School	11	313	101	3.8

# Jash Somaiya University College Dublin Ireland's Clobal University Masters in Business Analytics

more. Cheers to Collegepond!



# **Robotics | Mechatronics**

UNIVERSITY NAME	COUNTRY	GRE	IELTS TOEFL	GPA
Carnegie Mellon University		320	115	3.9
University of Michigan, Ann Arbor		320	115	3.9
Johns Hopkins University		305	104	3.7
University of Pennsylvania		315	114	3.8
Northwestern University		315	7.5	3.6
New York University		316	101	3.2
New York University		312	102	3.6
New York University		317	117	3.5
University of Maryland, College Park		316	101	3.2
University of Maryland, College Park		308	7.5	3.5
University of Maryland, College Park		310	7	3.0
University of California, Riverside		310	7	3.0
Northeastern University		301	100	3.7
Arizona State University		NA	106	3.4
Michigan Technological University		308	7.5	3.5
University of Illinois Urbana-Champaign		310	7	3.0
University of Colorado Boulder		316	101	3.2
Hamburg University of Technology	<b>=</b>	NA	7	3.7
RWTH Aachen University	<b>=</b>	307	8	3.5
RWTH Aachen University		320	115	3.7

# DID YOU KNOW? IMPORTANT FACTS ABOUT SWEDEN



- Sweden is highly recognized as the second most innovative country in the world by the 2020 Global Innovation Index.
- With the highest research index among the European countries of 3.33%. The allocated budget for R&D by the Swedish government was around 37 billion SEK, making 3.6% of the total government budget.
- The student visa rejection rate for Sweden is as low as 9.7%. If you fulfill the eligibility criteria for a student visa for Sweden, the chances of visa denial are extremely low.

# **Mechanical Engineering**

UNIVERSITY NAME	COUNTRY	GRE	IELTS TOEFL	GPA
University of California, Berkeley		304	7.5	3.7
University of California, Berkeley		323	8	3.9
University of California, Berkeley		294	7.5	3.9
Columbia University		316	113	3.6
Columbia University		327	115	4
Columbia University		320	112	3.6





My experience with Collegepond throughout my study abroad preparation journey was exceptional. What I appreciated most was that they provided guidance and support to help me make informed decisions, rather than making the final decisions for me. The entire process of drafting my SOP, LORs, and resume was seamless and productive, thanks to the expert guidance and feedback from the Collegepond team. Overall, I highly recommend Collegepond to anyone considering studying abroad.

### **Mechanical Engineering**

Prechanical Engineering				
UNIVERSITY NAME	COUNTRY	GRE	IELTS TOEFL	GPA
Columbia University		294	7.5	3.9
Pennsylvania State University		321	114	3.6
Pennsylvania State University		325	104	3.8
University of Michigan-Dearborn		315	97	3.8
Cornell University		318	100	3.7
University of Michigan, Ann Arbor		327	115	4
University of Michigan, Ann Arbor		316	113	3.6
University of Michigan, Ann Arbor		NA	105	3.8
University of Michigan, Ann Arbor		304	7.5	3.7
University of Michigan, Ann Arbor		NA	7.5	3.9
University of Illinois Urbana-Champaign		320	112	3.6
Northwestern University		328	7	3.4
Northwestern University		310	102	3.6
University of Washington		304	101	3.5
North Carolina State University		297	102	3.6
Carnegie Mellon University		NA	105	3.8
Carnegie Mellon University		320	112	3.6
Carnegie Mellon University		321	114	3.6
Carnegie Mellon University		318	106	3.4
University of Southern California		316	113	3.6
University of Southern California		325	104	3.8
University of Southern California		NA	109	3.6
Purdue University		320	112	3.6
Purdue University		304	7.5	3.7
University of Minnesota, Twin Cities		323	108	3.6
Northeastern University		301	96	3.6
Johns Hopkins University  New York University		320	112	3.6
New York University		316 294	7.5	3.6 3.9
Texas A&M University		294	7.5	3.9
University of California, San Diego		325	104	3.8
University of Colorado Boulder		319	7	3.0
University of Colorado Boulder		316	113	3.6
University of Colorado Boulder		304	7.5	3.7
University of Colorado Boulder		320	112	3.6
Duke University		304	7.5	3.7
Arizona State University		NA	7	3.7
University of California, Davis		325	104	3.8
Michigan Technological University		NA	109	3.6
University of Pittsburgh		304	7.5	3.7
Cranfield University		316	113	3.6
University of Texas at Dallas		312	7	3.6
Northeastern University		NA	7.5	3.6
University of Cincinnati		312	107	3.6
Carleton University	141	NA	7	3.6
University of Toronto	141	305	7.5	3.5
Imperial College London	\$ <b>5</b>	NA	8	3.8
Delft University of Technology	=	316	113	3.6
Delft University of Technology	=	320	112	3.6
Delft University of Technology	=	318	106	3.4
Eindhoven University of Technology	<b>=</b>	NA	105	3.8
University of Twente	=	NA	105	3.8
SRH Berlin University of Applied Sciences		318	108	3.5
KTH Royal Institute of Technology	<b>F</b>	NA	112	3.8





Enrolling at Collegepond was the best decision of my life. From shortlisting universities to visa applications, their guidance and support made the complex process of applying to universities abroad much easier. The counsellors understood my career vision and tailored my profile accordingly. Collegepond team was a constant pillar of support, always available to provide valuable suggestions. Seeking assistance from Collegepond has made a significant difference in my journey.

# DID YOU KNOW? IMPORTANT FACTS ABOUT USA



- The USA hosts more than 4500 accredited institutes and universities.
- As per QS World University Rankings 2023, USA has 3 universities that has an academic and employer reputation of 100 (Massachusetts Institute of Technology, Stanford University and Harvard University).
- International students can work 20 hours every week during the academic term.
- US universities prioritize employability with fairs, networking events, and career development centers.

# Sahil Bagwe TUDelft Masters in Mechanical Engineering



Collegepond turned out to be a one-stop solution that met all my career requirements. Right from career selection to the VISA process, the team meticulously solved all my doubts and provided me with the correct guidance and also at the same time allowing me to take wise decisions for myself. The dedication they showed in drafting my SOP and Resume proved instrumental as it turned out to be pivotal for getting an admit. The counselling for the University Selection also helped me to look for the various factors that are essential to be considered before applying to a University. A heartfelt thanks to the entire Collegepond team for smoothening my application process and providing with the best beneficial for my career.

# **Chemical Engineering**

UNIVERSITY NAME	COUNTRY	GRE	IELTS TOEFL	GPA
Columbia University		322	7.5	3.7
Columbia University		311	115	3.7
Columbia University		310	102	3.6
Carnegie Mellon University		313	110	3.6
Cornell University		320	8	3.5
Cornell University		322	7.5	3.7
Northeastern University		312	98	3.5
Northeastern University		310	105	3.6
University of Michigan, Ann Arbor		316	104	3.9
University of California, Los Angeles		322	8	3.9
Texas A&M University		319	8	3.7
Arizona State University		300	99	3.5
Purdue University		309	100	3.6
Carnegie Mellon University		311	105	3.6
University of Southern California		306	95	3.3
New York University		316	115	4
New York University		312	98	3.5
University of Pittsburgh		312	107	3.5
Imperial College London	<b>\$</b>	322	7.5	3.7
University of Waterloo	[#]	292	7	3.7
KTH Royal Institute of Technology	-	NA	8	3.8
Hamburg University of Technology		NA	105	3.5
Hamburg University of Technology		NA	8	3.6
Delft University of Technology	=	313	107	3.9
University of Groningen	=	NA	103	3.5

# **Psychology**

UNIVERSITY NAME	COUNTRY	GRE	IELTS TOEFL	GPA
Columbia University		NA	7.5	3.5
Boston College		NA	110	3.6
New York University		NA	7	3.5
University of Manchester	N N N N N N N N N N N N N N N N N N N	NA	8	3.7
King's College London	N N N N N N N N N N N N N N N N N N N	NA	8	3.5
University of Bath	NA NA	NA	7	3.5
University of Glasgow	NA NA	NA	108	3.6
Kingston University	NA NA	NA	7.5	3.7
The Australian National University		NA	7	3.5

# Masters in Management | Marketing

UNIVERSITY NAME	COUNTRY	GRE GMAT	IELTS TOEFL	GPA
Brown University		NA	7.5	3.5
Northwestern University		NA	8	3.8
Duke University		322	8	3.9
Duke University		NA	8	3.8
Duke University		324	107	3.4



Collegepond has truly provided an amazing service in assisting and preparing me for my study abroad journey. The Converge app has streamlined the entire application process into stages, where specialized counsellors are assigned to each stage, which I believe is a brilliant concept. I am extremely grateful to the Collegepond team for their support and guidance throughout this process. Without their expertise, achieving my study abroad dreams would have been much more challenging. I highly recommend Collegepond to anyone who is looking for professional guidance in pursuing their study abroad aspirations.

# DID YOU KNOW? IMPORTANT FACTS ABOUT UK



- The Universities of Oxford and Cambridge boasts of their alumni lineage that include many thinkers, Nobel Laureates, artists, and politicians like TS Elliot (writer), Amartya Sen (economist), Hugh Grant (actor), Oscar Wilde (Poet), David Attenborough (broadcaster), Charles Darwin (naturalist), Bertrand Russell (philosopher) and many
- The UK has a 90% student satisfaction rate, which is quite high among all Anglophile countries like the US, Canada, Australia, and Ireland.





I was introduced to Collegepond via my friend. Collegepond helped me in my entire admission journey. They took care of each and every thing required for admission. If I face any difficulty, query was resolved same day. My Student counsellor was a very helpful person. For any problems, she was just a call away. All counsellors assigned in each module were very helpful and excelled the particular task.

# Masters in Management | Marketing

UNIVERSITY NAME	COUNTRY	GRE GMAT	IELTS TOEFL	GPA
University of Southern California		NA	8	3.8
University of Southern California		660	100	3.3
Columbia University		310	110	3.6
University of Illinois Urbana-Champaign		NA	7	3.5
Imperial College London	ş <mark>#</mark>	NA	8	3.8
University College London	SE	NA	8	3.7
University of Warwick	S.E.	NA	8	3.8
University of Warwick	S S	NA	7	3.5
University of Warwick	S.E.	NA	7	3.6
Glasgow Caledonian University	S.E.	NA	7.5	3.7
Queen Mary University of London	N N	NA	7	3.3
University of Westminster	SE	NA	7	3.4
Cranfield University	S K	NA	7	3.8
University of Bath	SIN	NA	7	3.6
Lancaster University	S S	NA	7	3.5
University of Leeds		326	7.5	3.7
Australian National University	<b>3</b>	NA	7	3.7
McGill University	[#]	322	8	3.9
York University	[el	NA	7.5	3.4
SRH Hochschule Berlin	<b>=</b>	NA	8	3.6
ESCP Business School		323	8	3.8
Delft University of Technology	=	NA	8	3.6

# **Supply Chain Management**

UNIVERSITY NAME	COUNTRY	GRE	IELTS TOEFL	GPA
Georgia Institute of Technology		322	109	3.9
Arizona State University		312	106	3.7
Arizona State University		308	7	3
Purdue University		312	106	3.7
University of Southern California		317	106	3.9
University of Texas at Dallas		313	102	3.5
University of Texas at Dallas		302	95	3.0
Rutgers University		309	101	3.5
Rutgers University		302	100	3.6
University of Michigan-Dearborn		304	98	3.6
University of Michigan-Dearborn		306	97	3.2
University of Wisconsin-Madison		NA	98	3.5
University of Wisconsin-Madison		305	102	3.6
Rochester Institute of Technology		304	7	3.2
Rochester Institute of Technology		306	99	3.3
University College Dublin		NA	7.5	3.6
Trinity College Dublin	<b>II</b>	NA	8	3.6
Concordia University	[#]	NA	7	3.5
George Brown College	[#]	NA	7.5	3.6
Humber College	[#]	NA	7.5	3.6
Langara College	[#I	NA	7.5	3.6
Kwantlen Polytechnic University	[#]	NA	7.5	3.6
KTH Royal Institute of Technology	<b>#</b>	NA	112	3.7
Chalmers University of Technology	<b>#</b>	NA	7.5	3.5
Nanyang Technological University		NA	7	3.5





Collegepond has helped me with every single aspect of my application. I certainly believe that Collegepond has added good value to my college applications by helping me substantially improve the qualities of my SOP, LORs, Resume and Other Additional Essays. Besides Collegepond has also helped me in other aspects such as University Selection and Visa application. All the counsellors are friendly, approachable, and very fast in responding. Overall, I had a great experience with Collegepond and would certainly recommend it to other prospective students.

# DID YOU KNOW IMPORTANT FACTS ABOUT **AUSTRALIA**



- · Australia has one of the highest populations of immigrants in any developed country.
- There are over 200 languages spoken throughout the country.
- · As per the QS Best Student Cities 2023, Melbourne and Sydney are ranked amongst the top 10.
- World-class public infrastructure. affordable housing, quality medical care, and technically advanced transportation systems make this country popular with international students.

Henish Maheta Gran Georgia Tech Masters in Supply Chain Management



My experience with Collegepond has been amazing. I remember being very confused about how the whole process is going to work with me working in a different city. But Collegepond has made things easy for people like me with their approach to counselling. The counsellors are very prompt in clearing any doubts and they have very crisp and straightforward answers to all the issues I had. I sincerely am grateful to Collegepond for the support they have provided me to get to my dream universities. Keep up the good work!

### **Architecture**

UNIVERSITY NAME	COUNTRY	GRE	IELTS TOEFL	GPA
Carnegie Mellon University		NA	8	3.7
Cornell University		NA	105	3.8
University of Texas at Austin		NA	8	3.7
University of California, Berkeley		NA	105	3.8
Georgia Institute of Technology		NA	104	3.7
University of Illinois Urbana-Champaign		301	104	3.6
Columbia University		NA	105	3.89
Columbia University		NA	7.5	3.5
University of Pennsylvania		323	8	3.7
Savannah College of Art and Design		NA	6.5	3.3
University of Southern California		NA	105	3.8
Pratt Institute		NA	105	3.8
Pratt Institute		NA	7.5	3.5
Pratt Institute		NA	8	3.6
Pratt Institute		NA	7	3.7
University of California, Los Angeles		NA	103	3.5
University of Michigan, Ann Arbor		NA	105	3.8
University of Michigan, Ann Arbor		NA	7	3.2
University of Washington Seattle		NA	7	3.21
California College of Arts		NA	8	3.2
Parsons School of Design		NA	105	3.8
Northeastern University		NA	98	3.2
Syracuse University		NA	97	3.6
Arizona State University		300	106	3.4
Rhode Island School of Design		NA	105	3.8
University of Toronto	[4]	NA	8	3.2
University of Waterloo	[#]	NA	8	3.8
Architectural Association School of Architecture		NA	8	3.6
City, University of London		NA	98	3.6
University of Melbourne	***	NA	7	3.5
Delft University of Technology	=	304	108	3.9
KTH Royal Institute of Technology	<b>=</b>	NA	6.5	3.2





When pursuing a master's degree abroad, Collegepond immediately comes to mind. Their extensive network is just the beginning; their relentless dedication and unwavering work ethic set them apart. They provide specialized counsellors for each step, offering invaluable support and crucial advice. From the initial Student Coordinator to the University Selection Counselor, my experience has been exceptional. Their unwavering commitment, especially during challenging times, is commendable. I owe my current position to the remarkable hard work of the entire Collegepond team. Their collective synergy and dedication distinguish them from others in their field.

# DID YOU KNOW? IMPORTANT FACTS ABOUT IRELAND



- As per HEA's Student Record System, the number of international students in Ireland increased from 13,000 (2007-2008) to 25,000+ (2021-2022).
- More than 100 MNCs operate from Ireland, bringing plentiful career opportunities.
- More than 300 leading pharmaceutical and medical device companies across multiple sites in the country.
- Irish universities are known to support students develop software and computer-related programs, which is why Ireland has emerged as the second largest exporter of software.

### Biomedical | Biotechnology

UNIVERSITY NAME	COUNTRY	GRE	IELTS TOEFL	GPA
Carnegie Mellon University		321	7.5	3.7
Carnegie Mellon University		319	8	3.7
Carnegie Mellon University		307	96	3.8
Carnegie Mellon University		306	100	3.8
University of California, Irvine		298	7	3.7
University of California, San Diego		307	96	3.8
Northwestern University		311	103	3.6
New York University		316	113	3.5





An Alumni of Collegepond recommended me to join. Collegepond has helped and guided me throughout my journey. Everyone at Collegepond who have been a part of my journey. I would recommend the future students to seek direction as much as possible from their counsellors as they know it the best. Thank you.

# Biomedical | Biotechnology

Diomical and Diotection of St				
UNIVERSITY NAME	COUNTRY	GRE	IELTS TOEFL	GPA
North Carolina State University		298	6.5	3.5
Columbia University		307	98	3.8
Cornell University		307	98	3.8
Cornell University		NA	8	3.7
University of Southern California		307	98	3.8
University of Pennsylvania		298	8	3.7
Purdue University		300	7.5	3.6
Purdue University		305	7	3.5
Purdue University		304	97	3.2
Duke University		NA	99	3.5
Johns Hopkins University		306	100	3.8
Johns Hopkins University		311	107	3.3
Johns Hopkins University		298	8	3.7
University of Michigan, Ann Arbor		310	7.5	3.5
University of Minnesota		309	104	3.8
Georgia Institute of Technology		298	100	3.5
Georgia Institute of Technology		300	7.5	3.6
Georgia Institute of Technology		304	98	3.2
University of Illinois Chicago		311	103	3.6
University of Wisconsin-Madison		300	7.5	3.6
Texas A&M University		315	7	3.5
Texas A&M University		311	103	3.6
Texas A&M University		311	107	3.3
University of Illinois Urbana-Champaign		320	7	3.5
Case Western Reserve University		320	7	3.5
University of San Francisco		311	103	3.6
University of Texas at Dallas		311	103	3.6
Pennsylvania State University		311	103	3.6
Northeastern University		311	103	3.6
Northeastern University		304	97	3.2
University of Warwick		298	8	3.7
McGill University	[el	NA	105	3.3
University of Amsterdam	=	NA	92	3.4
University College Dublin	11	298	8	3.7
Linkoping University	:=	NA	94	3.3
Chalmers University of Technology	:=	301	7.5	3.3





I never expected to receive admits from all the Universities that I applied to. From helping me write a well balanced SOP, build my profile and draft my resume and LORs, Collegepond has constantly helped me. The detailed information about the application process and the Dos and Donts for every step helped me secure admits at the top universities like Duke, Cornell, Purdue, CMU, NEU and NYU. I am beyond happy and would recommend Collegepond to everyone who wishes to streamline their dreams of studying abroad.

# DID YOU KNOW? IMPORTANT FACTS ABOUT NEW ZEALAND



- Fee Paying Student Visa allows you to work while studying.
- Many government and university scholarships cover 100% of living expenses in New Zealand, including tuition fees, living costs, and health insurance.
- New Zealand follows a progressive pedagogy emphasizing on experiential thinking.
- Teaching is more research-focused, and students are inspired to sharpen their critical and analytical thinking skills and develop different solutions & approaches toward a problem.





I thank "Team Collegepond" for helping me with the complex admission procedure for my master's program. Their support right from the GRE preparation to the final Visa Interview for enrollment is highly commendable. Their encouragement and assistance simplified an otherwise complicated and overwhelming procedure and turned my efforts into success. I am grateful for the guidance and support from the skilled experts of Collegepond who made sure that my admission procedure went through smoothly without any roadblocks.

### **Industrial Engineering | Operations Research**

UNIVERSITY NAME	COUNTRY	GRE	IELTS TOEFL	GPA
University of California, Berkeley		322	109	3.9
University of Michigan, Ann Arbor		319	7	3.5
University of Michigan, Ann Arbor		322	109	3.9
Georgia Institute of Technology		317	109	3.9
Georgia Institute of Technology		320	102	3.4
Texas A&M University		313	109	3.8
Texas A&M University		322	109	3.9
Purdue University		322	109	3.9
Purdue University		320	8	3.5
North Carolina State University		322	109	3.9
Virginia Polytechnic Institute and State University		322	109	3.9
University of Illinois Urbana-Champaign		323	7	3.5
University of Southern California		306	8	3.9
University of Southern California		NA	101	4
University of Wisconsin-Madison		306	7.5	3.8
University of Wisconsin-Madison		322	109	3.9
Northeastern University		313	99	3.8
Northeastern University		315	105	3.5
Pennsylvania State University		325	8	3.5
Rutgers University		312	99	3.5
University of Texas at Dallas		308	98	3.5
University of Illinois Chicago		306	8	3.9
University of Massachusetts Amherst		310	7	3.5
University of Pittsburgh		310	7	3.2
University of Washington		333	113	3.7
Boston University		325	110	3.6
Rutgers University		312	109	3.5
Lehigh University		302	98	3.3
Arizona State University		NA	100	3.9
Arizona State University		NA	8	3.9
University of Michigan-Dearborn		311	8	3.9
University of Michigan-Dearborn		316	103	3.4
University of Waterloo	[#I	336	111	3.9
University of Windsor	[#I	NA	7.5	3.8
University of Ottawa	[#I	303	7	3.5
University of Cambridge		293	7	3.6
University of Nottingham	NA NA	NA	8	3.4
University of Warwick	NA N	326	8	3.8
University College Dublin	11	NA	8	3.4
RWTH Aachen University	8	321	8	3.7



I was initially overwhelmed with the entire process of MS admissions. Collegepond has been the perfect solution and guide to all my queries. They have always been very helpful, supportive, and motivating. The webinars were informative. The best part of Collegepond was the Converge app as the counsellors are accessible on the App. The resources and sample documents on the app come to your rescue when you don't understand the process. All the processes like LOR, SOP, and Resume run simultaneously with no delay in application process. Overall, it's been an outstanding journey and an excellent experience with Collegepond and would recommend to oncoming students.

# DID YOU KNOW? IMPORTANT FACTS ABOUT CANADA



- As per US News and World Report 2022, Canada ranks 3rd with regards to offering the best quality of life.
- Canada has one of the lowest unemployment rates of 5.4%.
- Students can search better job prospects across the six provinces - Ontario, Quebec, Alberta, Manitoba, New Brunswick, and Saskatchewan.
- Canada ranks 16th on the Global Innovation Index (GII) 2021 and 15th among the high-income group economies.
- Canada boasts of seamless healthcare facilities from infrastructure to medical equipment.

# Arnav Ketkar Georgia Tech Masters in Operations Research



Collegepond has been instrumental in helping me secure admit from Georgia Tech . They have divided the process into separate phases and thus it is very streamlined. The resources given on the Converge portal are very exhaustive and if anything is not clear then the counsellors are always available and willing to help. Their guidance helped me focus on bettering my profile without worrying about every tiny detail of the process. Collegepond made the overwhelming application process, simple and I would recommend it to everyone pursuing a Master's degree.

# Other Admits


UNIVERSITY NAME	COURSE NAME	COUNTRY	GRE	IELTS TOEFL	GPA
Yale University	MS in Economics		325	8.5	3.8
Yale University	MS in Economics		311	7.5	3.5
London School of Economics and Political Science	MS in Economics	NA NA	326	110	3.6
University of Nottingham	MS in Economics	N N N N N N N N N N N N N N N N N N N	321	113	3.5
University of Durham	MS in Economics	NA N	300	8	3.6
University of San Francisco	MS in Applied Economics		320	110	3.6
University of California, San Diego	MS in Clinical Research		NA	8	3.5
University of California, San Diego	MS in Clinical Research		298	99	3.2
Massachusetts College of Pharmacy and Health Sciences	MS in Clinical Research		324	118	3.6
University of California, San Diego	MS in Biology		331	113	3.8
Northeastern University	MS in Biology		325	110	3.6
Carnegie Mellon University	MS in Biology		326	112	3.8
University of Texas at Dallas	MS in Biology		330	111	3.2
Carnegie Mellon University	MS in Information Security Policy & Management		NA	100	3.8
New York University	MA In Industrial and Organizational Psychology		297	96	3.5
Kingston University	MS in Organizational Psychology	NA N	NA	7.5	3.7
Northwestern University	MS in Magazine Journalism		305	7.5	3.5
University of Southern California	MS in Cybersecurity		302	96	3.8
Northeastern University	MS in Cybersecurity		299	104	3.7
Rochester Institute of Technology	MS in Cybersecurity		312	112	3.5
Indiana University Bloomington	MS in Cybersecurity		324	7.5	3.4
University of Pittsburgh	MS in Cybersecurity		297	7	2.9
Johns Hopkins University	MS in Information Security Policy & Management		NA	100	3.8
University of Chicago	MS in Public Policy		324	118	3.6
University of Michigan, Ann Arbor	MS in Environmental Engineering		310	101	2.9
University of Southern California	MS in Environmental Science and Management		325	96	3.8
University of California, Santa Barbara	MS in Environmental Science and Management		322	101	3.6
Columbia University	MS in Earth & Environmental Engineering		306	96	3.7
Columbia University	MS in Earth & Environmental Engineering		NA	107	3.9
University of Pennsylvania	MS in Earth & Environmental Engineering		303	115	3.8
University of Maryland, College Park	MS in Earth & Environmental Engineering		NA	106	3.5
Northeastern University	MS in Earth & Environmental Engineering		NA	111	3.5



# Other Admits

UNIVERSITY NAME	COURSE NAME	COUNTRY	GRE	IELTS TOEFL	GPA
University of Illinois Urbana-Champaign	MS in Civil and Environmental Engineering		NA	96	3.9
Carnegie Mellon University	MS in Civil and Environmental Engineering		NA	99	3.7
Georgia Institute of Technology	MS in Bioinformatics		331	113	3.8
Pennsylvania State University	MS in Health Administration		NA	107	3.6
New York Film Academy	MS in Film Making		NA	7	3.6
Georgetown University	MS in Law		NA	96	3.2
Iowa State University	MS in Law		NA	96	3.2
University of Texas at Austin	MS in Law		NA	96	3.2
University of California, Berkeley	MS in Law		NA	96	3.2
University of Michigan, Ann Arbor	MS in Law		NA	96	3.2
Cornell University	MS in Law		NA	96	3.2
George Washington University	MS in Law		NA	96	3.2
Queen Mary University of London	MS in Law	S E	NA	7.5	3.6
Queen Mary University of London	MS in Law		318	103	3.6
University of Leeds	MS in Law	\$ <del> </del>	NA	7.5	3.6
University of Leeds	MS in Law	S.E.	NA	7.5	3.6
Culinary Arts Academy Swiss	MA in Culinary Business Management		NA	96	3.4
California College of the Arts	MDes in Interaction Design		NA	8	3
Stanford University	MS in Design Impact		325	110	3.8
Chalmers University of Technology	MSc Mobility Engineering	<b>#</b>	303	7.5	3.6
Queen Mary University of London	MS in Artificial Intellegence	N N	318	103	3.6
KTH Royal Institute of Technology	MSc Engineering Design	:=	NA	96	3.8
Institut Supérieur de l'Aéronautique et de l'Espace	MS in Aerospace Engineering	11	321	113	3.6
Virginia Polytechnic Institute and State University	MS in Aerospace Engineering	=	321	113	3.6
Arizona State University	MS in Aerospace Engineering		321	113	3.6
RWTH Aachen University	MS in Automation Engineering	<b>=</b>	309	7	3.7
Cornell University	MS In Mechanical Engineering		323	8	3.9
University of Twente	MS in Sustainable Energy Technology	=	319	9	3.7
European Institute of Innovation & Technology	MS in Sustainable Development		321	8	3.5
Queen Mary University of London	MS in Sustainable Development	N. C.	321	8	3.5
Durham University	MS in Sustainable Development	N. N	321	8	3.5
King's College London	MS in Food Science and Technology		NA	105	3.5
Katholieke Universiteit Leuvent	MS in Food Science and Technology	<b>1</b>	NA	7.5	3.5

# The Collegepond Edvantage



### **UNIVERSITY PARTNERSHIPS**

### 300+ Partners

Applying for overseas education is an expensive affair. Collegepond conducts various on-spot assessment sessions throughout the year wherein the students can personally meet & get their profile evaluated by university officials. Students attending the session also get an application fee waiver to those schools.













& many more!

### **EDUCATION LOAN**

### 16+ Partners

We understand that the loan amount and repayment of the same is a significant burden on the family. In a bid to minimize the impact on all fronts, we have negotiated attractive wholesale deals with all the leading lenders at interest rates and PF charges that are much lower than the industry average.































### **FOREIGN EXCHANGE**

### 5 Partners

We have negotiated rates with leading vendors for remittances, travel card, and currency. Our goal is to be transparent; hence, when we do a transaction for a customer, we receive quotes from all our vendors to ensure that you receive the best exchange rate. Once the rate is determined, we work with you and the vendor to ensure that the transaction is conducted in an expedited manner.









# **ACCOMMODATION**

### 4 Partners

Finding a home away from home in a different country can be stressful for students just embarking on their independent journey abroad. Our partners provide students accommodation options that are safe, personalized, reliable, and cost-effective.









### **BANK ACCOUNTS**

Our partners have made banking abroad convenient for students and provide mind-blowing offers to help students meet their banking and credit card requirements with unique value-added benefits.



### **TRAVEL & HEALTH INSURANCE**

Student health insurance offered by US universities is verv expensive. Collegepond works with its students to identify suitable alternate options that offer similar coverage as that offered by the university at significantly lower prices.







# Collegepond Counsellors Pvt. Ltd

204, 2nd Floor, ML Spaces, D. J. Road, Opp Old Jain Mandir, Vile Parle West Mumbai, Maharashtra 400056

(022) 4600 3655 | Info@collegepond.com

www.collegepond.com